

INTERNATIONAL JOURNAL O

International Journal of Energy Economics and Policy

ISSN: 2146-4553

available at http://www.econjournals.com

International Journal of Energy Economics and Policy, 2024, 14(3), 260-280.



Airlines' Corporate Growth and Environmental Conservation: Evidence from Global Carriers and Forwarders

Masao Tsujimoto*

Department of Business Management, Tokoha University, Japan. *Email: masao.tsujimoto@gmail.com

Received: 31 December 2023

Accepted: 01 April 2024

DOI: https://doi.org/10.32479/ijeep.15697

ABSTRACT

This study explores how global airlines can achieve growth and environmental conservation using transport, financial performance, and carbon dioxide (CO₂) emissions data before, during, and after the COVID-19 pandemic from 2019 to 2022 with manually collected data for 38 leading international airlines. First, the regression analyses identify a clear range of turning points that airlines should consider in terms of Scopes 1 and 2 CO₂ emissions per employee and cargo ton-kilometers per employee (cargo ton-kilometers (CTK)/EMP) considering the environmental Kuznets Curve (EKC) hypothesis. Second, the deciding factors, including fundamental efforts by the airlines themselves, result from the interaction of three points, which have been encouraged and promoted in the airline industry in recent years. (1) Tighter emissions controls for air transport, (2) investors' emphasis on environment, society, and governance (ESG), and (3) assessments and guidelines from ratings agencies and economic and environmental organizations. Third, increasing CTK/EMP to verified thresholds and taking an ESG-oriented approach can contribute to airlines' combined achievement of growth and environmental conservation and related data will expand academic and policy-related research.

Keywords: EKC Hypothesis, Environment, Society, and Governance, Airline Economics JEL Classifications: L21, L93, Q40, Q56

1. INTRODUCTION

This study explores how global airlines can achieve growth and environmental conservation while providing essential information for researchers, corporate strategists, and policymakers by clarifying associated results. The resulting conclusions have practical implications for decoupling airlines' transport, financial growth, and carbon dioxide (CO₂) emissions. In particular, this study focuses on environment, society, and governance (ESG) activities applying regression analyses to examine transport and financial performance and CO₂ emissions data before, during, and after the COVID-19 pandemic from 2019 to 2022.

This study investigates airlines' growth and environmental conservation based on the following global trends. First, airlines around the globe face common challenges. They are required to advance environmental conservation while maintaining and increasing transport and financial performance amid increased competition for customers and investors, while overcoming the economic downturn caused by the COVID-19 pandemic. Sometimes, competition makes alliances with competitors a necessary strategy, as demonstrated by the three major global alliances in the airline industry, Star Alliance, oneworld, and SkyTeam. Competition can also lead to alliances with companies in other industries, as in the case of the alliance between Japan Airlines (JAL), one of Japan's largest airlines, and NTT Docomo, Japan's largest mobile operator, to attract customers through frequent flyer programs.

Second, an evolution in research on balancing the two major issues of business competition and environmental conservation can be expected in the future. Two Nobel Prizes in Economics expanded

This Journal is licensed under a Creative Commons Attribution 4.0 International License

academic frontiers. The first was for an analysis of market power and regulations in the field of industrial organization theory, which was awarded to Dr. Jean Tirole in 2014. The second focused on the integration of climate change into long-term macroeconomic analyses in the field of environmental economics, for which Dr. William D. Nordhaus was awarded in 2018.

Although the findings of the two Nobel Prize winners demonstrated the possibility of exploring academic frontiers in competition and conservation, a thorough review of international academic journals reveals that almost no previous study has used the approach adopted in this study.

This study differs from previous studies in three notable ways. First, the Environmental Kuznets Curve (EKC) hypothesis and its advanced theory of an inverted N-shaped curve are applied to the analysis of airlines, rather than the conventional and traditional approaches applied to those of countries and regions. To the best of the author's knowledge, the application of the EKC hypothesis to global aviation firms presents a novel academic approach. This study investigates the relationship between transport and financial performance and the environmental impacts of CO_2 emissions, revealing a clear range of turning points that can achieve airline growth and environmental conservation. The EKC hypothesis is explained in Section 2.1.

Second, the scope of coverage is comprehensive. The study uses transport and financial performance and CO₂ emissions of major global passenger carriers and freight forwarders from 2019 to 2022 (before, during, and after COVID-19). The research includes 38 leading worldwide air transport companies in passenger and cargo traffic, including firms headquartered in the Asia Pacific, Europe, the Middle East, and North and Latin America, comprising traditional full-service carriers such as American Airlines and emerging low-cost carriers such as Southwest Airlines. The 38 airlines also include freight forwarders such as FedEx and airlines that transport passengers and cargo such as Delta Airlines.

Some of the airlines examined, such as American Airlines and Delta Airlines, are global leaders in terms of revenue passengerkilometers (RPK), cargo ton-kilometers (CTK), number of passengers and employees, and amount of operating revenue. Some major carriers are also responsible for air transportation to and from unprofitable mountainous areas and islands in response to surpluses on trunk lines. Therefore, all the 38 covered airlines provide essential services, despite differences in RPK, CTK, and number of passengers (see the complete list of airlines examined in Table Appendix 1 (A1).

In particular, the 38 airlines investigated in this study include the top 20 airlines in RPK in 2022. Although several airlines (i.e., easyJet) are not members of the International Air Transport Association (IATA), their total RPK when included in the calculations is equivalent to 56.9% that of IATA member airlines, and the total CTK is 31.4% that of IATA members in the same year (author's calculations based on IATA [2023]).

Third, this study's calculations focus on corporate raw data (e.g., CO₂ tons, US dollars (USD), and numbers of passengers and

employees) rather than rating agencies' scores (e.g., A+, 90 points). Hence, overcoming the difficulties of raw data collection, this study endeavors to study the unexplored field of the relationship between growth in air transport and environmental conservation.

2. DEFINITIONS, PRIOR STUDIES AND CHALLENGES

2.1. Definitions

First, this study focuses on civil aviation services based on Article 3 of the International Civil Aviation Organization Convention (ICAO DOC 7300/9), which says,

- a. This Convention shall be applicable only to civil aircraft, and shall not be applicable to state aircraft.
- b. Aircraft used in military, customs and police services shall be deemed state aircraft.

In this context, the term "airlines" refers to freight forwarders and air transport carriers that handle civilian passengers and cargo.

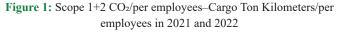
Next, "environmental conservation" is defined by the Article 2 of the Act (No. 91 of 1995) on Basic Environment in Japan. It means preventive measures against global warming, ozone layer depletion, marine pollution, decrease in wildlife species, or situations affecting the whole or part of the world caused by human activities, which contributes to the welfare of humankind as well as wholesome and cultured living.

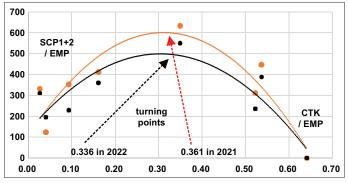
This study applies the EKC hypothesis to airline analysis, which is an economic theory that illustrates the relationship between economic growth and environmental impact. This study applies the theory of economic growth and income inequality postulated by Dr. Simon Kuznets, a Nobel laureate in economics.

Academic research regarding the EKC hypothesis began in the 1990s with Grossman and Krueger (1991) and the World Bank (1992), extending from air pollution to water contamination and deforestation (Benoit Mougenot et al., 2022; Csereklyei et al., 2017; Galeotti et al., 2009; Gopakumar et al., 2022; Markandya et al., 2006; Panayotou, 1997; Perman and Stern, 1999; Selden and Song, 1999; Sorgea and Neumann, 2020; Stern and Common, 2001; Tsujimoto, 2022; 2023).

The ECK hypothesis asserts that environmental impact increases up to a certain threshold of economic growth and then begins to decrease, with an inverted U-shaped curve at the turning point. The hypothesis is valid when the linear term (positive: $\beta > 0$) and the squared term (negative: $\beta < 0$) are significant (Figure 1 in Section 3.2).

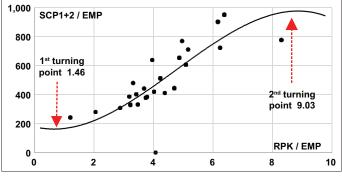
In addition, this study tests the success or failure of a cubic curve as an applied form of the EKC hypothesis. When investigating the relationship between growth and environmental impact it is desirable to illustrate an inverted N-shaped curve. The inverted N-shape is valid in cases when environmental impact increases (positive: $\beta > 0$) at the first turning point (bottom) and decreases (negative: $\beta < 0$) at the second turning point (top) (Figure 2 in Section 3.2).





Sources: Author's calculation

Figure 2: 2 Scope 1+2 CO₂ / per employees–Revenue Per Kilometers / per employees in 2019



Sources: Author's calculation

AQ4	Table 1	: Recovery	of RPK an	d CTK

Areas	RPK	-	СТК	
	September	April	September	April
	2020	2023	2020	2023
Africa	-85.6	-16.2	8.2	0.9
Asia-Pacific	-63.5	-18.4	-15.9	-0.4
Europe	-75.8	-7.8	-15.4	-8.2
Latin America	-76.2	-1.5	-22.5	-1.6
Middle East	-88.9	-12.1	-2.6	-6.8
North America	-74.7	2.1	8.6	-13.1
Global	-72.8	-9.5	-8.0	-6.6

Source: Airline Business, 2020, 2021, 2022

2.2. Prior Studies

First, Tanriverdi et al. (2023) investigated airlines' transport and financial performance and CO₂ emissions, using data from 56 airlines for the period before and during the COVID-19 pandemic (2017-2021). The conclusions revealed that Ryanair, IndiGo, and Eurowings were the most sustainable airlines. While the study is a pioneering achievement, three points for improvement are apparent. First, there is a problem with the time frame. As the authors state as "early after the pandemic (2017-2021)," they do not cover the period after the official end of COVID-19. In fact, the first submission of the article was in November 2021, when COVID-19 was in the final stages of abatement. Second, the study lacks consideration of cargo air transport, which has a significant role in the global economy. Furthermore, it does not consider the differences in airlines' scale such as the number of passengers and employees.

Notably, this study's findings indicate that focusing on per-unit (per passenger or employee) figures is more significant than bare figures for achieving airlines' growth and environmental conservation to obtain results that are not affected by the size of the airline company (Section 3.2 for details).

Chiambaretto et. al. (2021) conducted a study on flight shame, assuming that it is caused by a lack of knowledge or "carbon literacy" regarding the actual environmental impact of air transport. The authors found that more than 90% of respondents overestimated the share of air transport in global carbon emissions and 98% of the respondents underestimated the reductions in carbon emissions per passenger. Therefore, they suggest that airlines and airports must adopt a "destigmatization" strategy to alter negative sentiment by highlighting misperceptions and emphasizing the environmental efforts undertaken by airlines and airports.

Dube et al. (2021) recommended that the airline industry should continue decommissioning old and fuel-inefficient aircrafts that are financially and environmentally costly. Financing is required to enable the sector to embrace sustainability in alignment with the United Nations' (UN) Sustainable Development Goals (SDGs), particularly sustainable energy (SDG 7) and climate action (SDG 13).

Second, focusing on the relationship between ESG ratings and airline stock prices, Chen et al. (2022) concluded that promoting ESG has a defensive function in market crashes, and ESG performance aids stock performance. This study was also pioneering, but had two limitations. First, the authors only included four US companies, American Airlines, Delta, United, and Southwest. Moreover, the study used S&P Global ESG Scores for ESG evaluation rather than raw data.

Previous research has predominantly not used raw data (i.e., tons and USD), relying on secondary ESG scores (e.g., A, AA, and 80 points) issued by rating agencies based on unique criteria. The reason that this study places so much importance on raw data rather than ratings or criteria is to eliminate inherent issues of nonneutrality and arbitrariness. For example, Dobruszkes and Efthymiou (2021) criticized aviation noise assessments, arguing that the established social, economic, environmental, and health indicators are the result of political compromises that should be reviewed, and thresholds have been the subject of debate and are outdated and unusable in some cases in Belgium.

Yuyama (2019) has been another critic, asserting that it is difficult to objectively verify whether ESG scores are appropriate. Therefore, as argued in this study, it is appropriate to directly analyze the raw nonfinancial data regarding airlines' CO₂ emissions (tons) to ensure objectivity.

It is essential to consider why most studies have not relied on raw data. The primary reason for the inadequacy of previous research employing raw data is airlines' insufficient disclosure of environmental information and inconsistent disclosure standards among companies and rating agencies during the transition period of global standard setting. Disclosure requires a certain amount of time and expenditure, including certification by auditing firms, and may involve confidential corporate information. Moreover, conflicting perspectives among regulatory authorities, industry associations, legal and accounting firms, financial institutions, and media organizations have left the extent of disclosure to the discretion of each airline. As a result, listed companies that should have engaged in public disclosure following a series of stringent legal and financial screening processes at the time of listing do not always disclose environmental data that are amenable to academic verification, compared with the common systematic and comprehensive disclosure of financial data.

The second reason for the absence of previous research using raw data is that environmental and ESG raw data have been inconsistently disclosed and it often requires considerable time and effort to collect. Unlike transport and financial disclosure, ESG data disclosure via Excel or CSV is not widely used. Therefore, this study employed a manual investigation of relevant sections of environmental and/or ESG reports of over 50-100 pages or companies' websites, inputting the data into Excel sheets, and reconfirming each individual figure.

Despite the time and effort required, the method used in this study contributes to the exploration of the academic frontier by ensuring the availability of manually collected data.

2.3. Impacts and Challenges

This section examines airlines' recovery from COVID-19, future prospects, and the economic and environmental impacts of the 38 airlines included in this study.

The aviation journal, *Airline Business* analyzes the degree of COVID-19 business recovery based on the beginning of 2020 in its Coronavirus Crisis Recovery Tracker, indicating that, globally, both RPK and CTK have recovered to some extent, but not to pre-COVID-19 levels.

Regarding COVID-19 and aviation management, Linden (2021) recommended that aviation managers should introduce uncertainty as a standard factor for long-term planning and proactively manage uncertainty with various shareholders.

While airline performance is on the road to recovery, notably, the total Scope 1 CO_2 emissions of the 38 airlines examined in this study (defined as direct emissions by the business) was 350 million tons in 2021, which is equivalent to the total emissions of 330 million tons in the United Kingdom in the same year for which the latest data are available (European Commission, 2023; IATA, 2023).

Scope 1 CO₂ emissions in 2022 for the 38 companies were approximately 384 million tons, representing only 68.1% of the 2019 level (~564 million tons); however, they are on an increasing trend, increasing by 21.1% from 2020 (~317 million tons) and 9.7% from 2021, following the recovery of global economy and aviation operations.

Balancing growth and environmental conservation is even more important than it was before COVID-19. Moreover, as established above, despite its importance from academic research, policymaking, and corporate strategy perspectives, previous studies have been insufficient. Therefore, this study explores this unexplored frontier using raw data.

3. VERIFICATION

3.1. Methods

This section examines the relationship between transport and financial performance for airlines and environmental impact data, employing linear, quadratic, and cubic regressions. The methodology of this study is detailed below.

 This study chose 38 airlines for which environmental data are available. The targeted companies include traditional fullservice carriers (i.e., American Airlines) as well as emerging low-cost carriers (i.e., Southwest Airlines), freight forwarders (i.e., FedEx), and conventional carriers (i.e., Delta Airlines).

Some airlines are not members of the IATA (i.e., easyJet, IndiGo, Southwest, and Ryan). The number of IATA member airlines was around 310 as of August 2023. One of the main reasons for not joining the IATA is the registration fees associated with IATA membership, with a fixed fee of 11,624 USD per year based on the year 2023, and the variable fee calculated based on RTK. Nevertheless, nonmembers must comply with the safety, security, and environmental standards set by the IATA, which have become international standards.

- The 38 airlines examined in this study by region include 11 in the Asia-Pacific, 12 in Europe, 2 in Latin America, 10 in North America, and 3 in the Middle East.
- The dependent and explanatory variables are presented in Table 2. This study endeavors to provide a more accurate analysis of airline" emissions, transportation, and financial performance by focusing on per-passenger and per-employee figures.

Table 2: Basic and advanced combinations of dependent
and explanatory variables (abbreviation)

Dependent variables: 3	Explanatory variables: 7
Basic	Bacic
(1) Scope 1 CO ₂ emissions (SCP1)	(1) Revenue Passenger-
(2) Scope 2 CO ₂ emissions (SCP2)	Kilometers (RPK)
(3) Scope 1+2 CO ₂ emissions	(2) Number of
(SCP1+2)	Passengers (PAX)
Advanced	(3) Cargo
	Ton-Kilometers (CTK)
	(4) Number of
	Employees (EMP)
	(5) Operating
	Revenues (OPR)
Value per unit (PAX)	Advanced
(4) SCP1/PAX	Value per unit (PAX)
(5) SCP2/PAX	(6) EMP/PAX
(6) SCP1+2/PAX	(7) OPR/PAX
Value per unit (EMP)	Value per unit (EMP)
(7) SCP1/EMP	(8) RPK/EMP
(8) SCP2/EMP	(9) PAX/EMP
(9) SCP1+2/EMP	(10) CTK/EMP
(Unit: CO ₂ , thousand metric tons)	(11) OPR/EMP
	(Unit): million, (5, 7, 11): USD

Target year of data

- Nine dependent variables are employed in this study. In addition to the basic variables 1–3, advanced variables are also set by dividing by the number of passengers (PAX; variables 4–6) and the number of employees (EMP; variables 7–9).
- Eleven explanatory variables are introduced. In addition to the basic variables 1–5, advanced variables are also set by dividing by the number of passengers (PAX; variables 6 and 7) and the number of employees (EMP; variables 8–11). Note that RPK, which indicates the number of passengers, and CTK, which indicates the volume of cargo, are excluded because it does not make sense to divide them by PAX.
- The total number of regression equations is 1,188. The breakdown is as follows:
 - The number of equations is 297 for 2019, 297 for 2020, 297 for 2021, and 297 for 2022, respectively.
 - The 297 equations are broken down as follows: 297 equations = 99 (linear) + 99 (quadratic) + 99 (cubic).
 - The smallest breakdown of 99 linear equations = 9 (dependent variables) × 11 (explanatory variables).
 - The smallest breakdown of 99 quadratic and 99 cubic equations is the same as that of the linear equation.

Definitions of Scope 1 and 2 (US Environment Agency, 2021) are as follows.

- Scope 1: direct emissions by the business itself.
- Scope 2: indirect emissions from the use of electricity, heat, and steam supplied by other companies.
- Scope 3 is not considered in this study because some companies do not disclose it.
- Target year of data:

Cross-sectional data analysis for 2019, 2020, 2021, and 2022. Available data on environmental impacts before 2018 are sometimes insufficient or inconsistent, making time series analysis impossible; in addition, regression analysis requires at least three or four years of data in the difference equation to avoid spurious regressions.

Although the data are limited, the study illustrates the airlines' circumstances before, during, and after the COVID-19 pandemic, with certain implications regarding the relationship between growth and conservation. This study inductively investigates performance based on certain criteria and rules from the information disclosed.

• The sources referenced for this study include transport and financial data from the IATA (2023) and environmental impact data that are manually gathered from each airline's environmental, ESG, and/or sustainability reports. Consolidated data are examined because non-consolidated financial and environmental data are not disclosed in detail.

First, the linear regression model is as follows, where environmental impact of Scope 1 CO_2 emissions (SCP1) is the dependent variable and each variable from (1) RPK to (5) OPR is placed as the explanatory variable.

 $Y(SCP1) = \alpha + \beta (RPK) + \varepsilon$ (1.1.1.)

 $Y(SCP1) = \alpha + \beta (PAX) + \varepsilon$

$$Y(SCP1) = \alpha + \beta (CTK) + \varepsilon$$
(1.3.1.)

$$Y(SCP1) = \alpha + \beta (EMP) + \varepsilon$$
(1.4.1.)

$$Y(SCP1) = \alpha + \beta(OPR) + \varepsilon$$
(1.5.1.)

The P-value significance level is set at 5% (P < 0.05). In principle, insignificant results are omitted in the text for brevity. α and ε indicate constant and error terms, respectively. The significance of the constant term is not considered. The data are presented with three digits after the decimal point to ensure rigor. If zero continues after the third digit (e.g., 0.0000152678), it is not presented as 0.000 but as an exponent, i.e., 1.526E-05.

The order of the equation numbers indicates the dependent variable, the explanatory variable, and the monomial/polynomial equation. 1.1.1 refers the SCP1–RPK–linear equation. The combinations of the dependent and explanatory variables are computed in order. To avoid unnecessary complexity, the author omits the details, showing only some combinations.

Next, examples of the formulas for Scope 2 CO_2 emissions (SCP2) are:

$$Y(SCP2) = \alpha + \beta (RPK) + \varepsilon$$
(2.1.1)

$$Y(SCP2) = \alpha + \beta (OPR) + \varepsilon$$
(2.5.1)

Moreover, the examples of the formulas for Scope 1+2 CO₂ emissions (SCP1+2) are:

$$Y(SCP1+2) = \alpha + \beta (RPK) + \varepsilon$$
(3.1.1.)

---- omitted ----

$$Y(SCP1+2) = \alpha + \beta (OPR) + \varepsilon$$
(3.5.1.)

Furthermore, the formulas for Scope 1, 2, and 1+2 CO₂ emissions per-passenger (SCP1/PAX, SCP2/PAX, and SCP1+2/PAX) are:

$$Y(SCP1/PAX) = \alpha + \beta (EMP/PAX) + \varepsilon$$
(4.6.1)

---- omitted ----

$$Y(SCP2/PAX) = \alpha + \beta (EMP/PAX) + \varepsilon$$
(5.6.1)

---- omitted ----

$$Y(SCP1+2/PAX) = \alpha + \beta (EMP/PAX) + \varepsilon$$
(6.6.1)

---- omitted ----

Then, the formulas for Scope 1, 2, and 1+2 CO₂ emissions peremployee (SCP1/EMP, SCP2/EMP, SCP1+2/EMP) are:

$$Y(SCP1/EMP) = \alpha + \beta (RPK/EMP) + \varepsilon$$
(7.8.1)

--- omitted----

$$Y(SCP2/EMP) = \alpha + \beta (RPK/EMP) + \varepsilon, \qquad (8.8.1)$$

---omitted---

(1.2.1.)

$$Y(SCP1+2/EMP) = \alpha + \beta (RPK/EMP) + \varepsilon$$
(9.8.1)

---omitted---.

The second is to examine the EKC hypothesis. The examples of the formulas of Scope 1 CO₂ emissions are:

$$Y(SCP1) = \alpha + \beta (RPK) + \beta (RPK)^{2} + \varepsilon$$
(1.1.2)

$$Y(SCP1) = \alpha + \beta (PAX) + \beta (PAX)^{2} + \varepsilon$$
(1.2.2)

$$Y(SCP1) = \alpha + \beta (CTK) + \beta (CTK)^{2} + \varepsilon$$
(1.3.2)

$$Y(SCP1) = \alpha + \beta (EMP) + \beta (EMP)^{2} + \varepsilon$$
(1.4.2)

$$Y(SCP1) = \alpha + \beta (OPR) + \beta (OPR)^{2} + \varepsilon$$
(1.5.2)

---- omitted ----

 $Y(SCP2) = \alpha + \beta (RPK) + \beta (RPK)^{2} + \varepsilon$ (2.1.2)

---- omitted ----

 $Y(SCP1+2) = \alpha + \beta (RPK) + \beta (RPK)^2 + \varepsilon$ (3.1.2)

----- omitted -----.

The formulas for Scope 1, 2, and 1+2 CO₂ emissions per-passenger (SCP1/PAX, SCP2/PAX, and SCP1+2/PAX) are:

 $Y (SCP1/PAX) = \alpha + \beta (EMP/PAX) + \beta (EMP/PAX)^{2} + \varepsilon (4.6.2)$ - - - omitted - - - - $Y (SCP2/PAX) = \alpha + \beta (EMP/PAX) + \beta (EMP/PAX)^{2} + \varepsilon (5.6.2)$ - - - omitted - - - - $Y (SCP1+2/PAX) = \alpha + \beta (EMP/PAX) + \beta (EMP/PAX)^{2} + \varepsilon$ (6.6.2)

- - - - - omitted - - - - -.

Moreover, the formulas for Scope 1, 2, and 1+2 CO₂ emissions per-employee (SCP1/EMP, SCP2/EMP, and SCP1+2/EMP) are:

$$Y (SCP1/EMP) = \alpha + \beta (RPK/EMP) + \beta (RPK/EMP)^{2} + \varepsilon$$

$$(7.8.2)$$

$$Y (SCP2/EMP) = \alpha + \beta (RPK/EMP) + \beta (RPK/EMP)^{2} + \varepsilon$$

$$(8.8.2)$$

$$Y (SCP1+2/EMP) = \alpha + \beta (RPK/EMP) + \beta (RPK/EMP)^{2} + \varepsilon$$

$$(9.8.2)$$

The third is to verify whether or not an inverted N-shaped curve is established. The examples of the formulas of Scope 1 CO₂ emissions are:

$$Y(SCP1) = \alpha + \beta (RPK) + \beta (RPK)^2 + \beta (RPK)^3 + \varepsilon$$
(1.1.3)

---- omitted ----

$$Y(SCP2) = \alpha + \beta (RPK) + \beta (RPK)^2 + \beta (RPK)^3 + \varepsilon$$
(2.1.3)

- - - - - omitted - - - - -

$$Y(SCP1+2) = \alpha + \beta (RPK) + \beta (RPK)^2 + \beta (RPK)^3 + \varepsilon \quad (3.1.3)$$

-----omitted-----

The formulas for Scope 1, 2, and 1+2 CO₂ emissions per-passenger (SCP1/PAX, SCP2/PAX, and SCP1+2/PAX) are

$$Y (SCP1/PAX) = \alpha + \beta (EMP/PAX) + \beta (RPK/PAX)^{2} + \beta (EMP/PAX)^{3} + \varepsilon$$

$$(4.6.3)$$

---- omitted ----

$$\begin{split} Y\left(SCP2/PAX\right) &= \alpha + \beta \;(EMP/PAX) + \beta \;(EMP/PAX)^2 + \beta \;(EMP/PAX)^2 + \beta \;(EMP/PAX)^3 + \varepsilon \end{split}$$
 (5.6.3)

---- omitted ----

$$Y (SCP1+2/PAX) = \alpha + \beta (EMP/PAX) + \beta (EMP/PAX)^2 + \beta (EMP/PAX)^3 + \varepsilon$$
(6.6.3)

-----.

Moreover, the formulas for Scope 1, 2, and 1+2 CO₂ emissions per-employee (SCP1/EMP, SCP2/EMP, and SCP1+2/EMP) are:

$$Y (SCP1/EMP) = \alpha + \beta (RPK/EMP) + \beta (RPK/EMP)^{2} + \beta (RPK/EMP)^{3} + \varepsilon$$
(7.8.3)

$$\begin{split} Y\left(SCP2/EMP\right) &= \alpha + \beta\left(RPK/EMP\right) + \beta\left(RPK/EMP\right)^2 + \beta\left(RPK/EMP\right)^2 + \beta\left(RPK/EMP\right)^3 + \varepsilon \end{split} \tag{8.8.3}$$

---- omitted ----

$$Y(SCP1+2/EMP) = \alpha + \beta (RPK/EMP) + \beta (RPK/EMP)^{2} + \beta (RPK/EMP)^{3} + \varepsilon$$
(9.8.3)

- - - - - omitted - - - - -.

3.2. Results

The findings of this study are as follows. First, the linear regression analysis of the 99 cases tested reveals significant monotonic relationships in 19 cases (19.2%) in 2019, 23 (23.2%) in 2020, 20 (20.2%) in 2021, and 21 (21.2%) in 2022, as shown in Table 3 and Table Appendix 2 (A2). The results indicate a trend in which environmental impact increases as financial performance expands.

More importantly, the regression analyses confirm the EKC hypothesis in 2019, 2020, 2021, and 2022 (the years prior to, in the vortex of, and after COVID-19). The quadratic regression analysis of the EKC hypothesis confirms the validity of 11 cases (11.1%) in

Table 3: Number	of significant	cases and	percentage (%)

Years	1 linear (%)	2 EKC (%)	3 inv. N-shaped (%)
2019	19 (19.2)	11 (11.1)	4 (4.0)
2020	23 (23.2)	13 (13.1)	0 (0)
2021	20 (20.2)	6 (6.1)	1 (1.0)
2022	21 (21.2)	3 (3.0)	0 (0)

Source: Author's calculations

2019, 13 (13.1%) in 2020, 6 (6.1%) in 2021, and 3 (3.0%) in 2022. Furthermore, cubic regression analysis of the inverted N-shaped curve, which is an advanced model of the EKC hypothesis, confirms the validity of four (4.0%) cases in 2019 and one case (1.0%) in 2021. The asterisk (*) in Table A2 indicates confirmation of the EKC hypothesis or the inverted N-shaped curve.

Based on the calculation results, this study further explores the two following combinations of dependent and explanatory variables that airlines should focus on in terms of growth and environmental conservation. First, the EKC hypothesis and the inverted N-shaped curve should hold for more years. Second, more companies have already crossed the thresholds among the combinations for which the hypothesis holds.

At first glance, it appears that the combination of SCP1–EMP is valid for the years 2019 to 2022. However, the turning points are too high to achieve because they involve unfeasibly large numbers of employees. For example, the number of employees at the turning point in 2021 is 299,314.

Instead, the combination of SCP1+2/EMP–CTK/EMP was confirmed in 2019, 2021, and 2022.

Although the 2019 turning point is a theoretical value that will take a considerable number of years to achieve based on the current status of performance, four to five airlines have already exceeded the turning point in 2021 and 2022 and are at a feasible level as a target setting for other companies.

Figure 1 illustrates the explanatory variables (CTK/EMP) on the x-axis, and the dependent variables (SCP1+2/EMP) are on the y-axis, revealing an inverted U-shaped curve relationship with turning points of 0.361 in 2021 and 0.336 in 2022, focusing on the period after the end of COVID-19.

The two cases in which the EKC hypothesis was established with CTK/EMP in 2021 and 2022 are listed below.

2021

 $Y (SCP1+2/EMP) = \alpha + \beta (CTK/EMP) + \beta (CTK/EMP)^{2} + \varepsilon,$ = 95.169 +2,190.997(CTK/EMP) - 3,036.566 (CTK/EMP)^{2}

(P = 0.021) (1.351E-04) (0.004)

+89.319

$$Adj.-R^2 = 0.657, F = 23.006 (P = 5.114E-06),$$

turning point: 0.361.

2022

 $Y (SCP1+2/EMP) = \alpha + \beta (CTK/EMP) + \beta (CTK/EMP)^{2} + \varepsilon,$ = 119.947 + 2,897.028(CTK/EMP) - 4,313.057(CTK/EMP)^{2} (P = 0.115) (5.964E-03) (0.043)

+ 4,313.057.

$$Adj.-R^2 = 0.482, F = 147.065 (P = 0.002),$$

turning point: 0.336

Figure 2 presents an example of the establishment of an inverted N-shaped curve for which a cubic curve can be drawn relatively clearly. The figure illustrates the explanatory variables (RPK/EMP) on the x-axis, and the dependent variables (SCP1+2/EMP) are on the y-axis, revealing an inverted N-shaped curve relationship with two turning points.

However, this combination also presents a theoretical value that is too high and will take a considerable number of years to achieve. In addition, unlike in the EKC cases, no combination had a significant instance of SCP1+2/EMP- CTK/EMP in the inverted N-shaped curve.

 $Y (SCP1+2/EMP) = \alpha + \beta (RPK/EMP) + \beta (RPK/EMP)^{2} + \beta (RPK/EMP)^{3} + \varepsilon$

= 521.356 - 328.936 (RPK/EMP) + 112.534 (RPK/EMP)²

$$(P=0.018)\;(0.040)\;(0.004)$$

- 8.304 (RPK/EMP)³ + 86.873

(0.003)

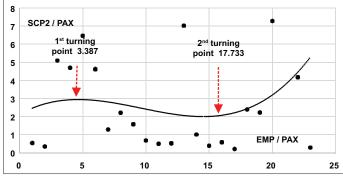
 $Adj.-R^2 = 0.814, F = 34.52 (P = 4.196E-08),$

Turning points: 1.462 and 9.035

Indeed, employment appears to be the key to growth and environmental conservation. However, overemployment beyond the appropriate level can be a double-edged sword in which environmental impact will increase again when the appropriate level is exceeded, which is indicated by the second turning point of the inverted N-shaped curve in the figure. Figure 3 demonstrates that the environmental impact per unit, i.e., Scope 2 CO₂/per passenger (SCP2/PAX), increases after the second turning point in the relationship Scope 2 CO₂/per passenger (SCP2/PAX) – Employee/per passenger (EMP/PAX).

 $Y (SCP2/PAX) = \alpha + \beta(EMP/PAX) + \beta (EMP/PAX)^{2} + \beta (EMP/PAX)^{2} + \beta (EMP/PAX)^{3} + \varepsilon$

Figure 3: Scope 2 CO₂ / per passengers–Employees / per passengers in 2021





 $= -1.641 + 06 + 4.168 (EMP/PAX) - 0.615 (EMP/PAX)^{2}$

(P = 0.188) (0.001) (0.003)

+ 2.313E-02 (EMP/PAX) ³ + 2.143

(8.012E-04)

 $Adj.-R^2 = 0.962, F = 188.802 (P = 2.563E-14),$

Turning points: 3.387 and 17.733

First, four or five firms that exceeded the CTK/EMP threshold above the turning points of 0.331-0.336 in the EKC hypothesis. In 2021, All Nippon Airways (ANA), Cathay Pacific, Korean Air, and Singapore Airlines, and in 2022, these four airlines and Qatar Airways passed the turning points in Table 4 in Section 3.3. Notably, these airlines are not among the top-ranked firms in terms of RPK and operating revenue. Therefore, this can be an achievable goal for other airlines in the middle and lower rankings.

Furthermore, the confirmation of clear turning points in Figure 1 indicates the emergence of growth and environmental impact decoupling. The increase CTK/EMP to the thresholds of 0.336–0.361 in 2021 and 2022 in the EKC can serve as guidelines or benchmarks for decoupling. Therefore, CTK/EMP could be key for establishing the EKC hypothesis and realizing environmental conservation and economic growth.

3.3. Discussion

This section discusses the relevant factors of the significance of the results analyzed. First, the results of the linear regression indicate that environmental impacts rise as financial scale increases. For example, the results demonstrate that SCP1 increased as RPK increased in 2019, 2020, 2021, and 2022. Similarly, SCP2 increased as PAX increased in 2019, 2020, and 2021. These results indicate that emissions rise with growth.

	Airlin	es which exc	eed	
Names		TCFD	CDP	MSCI
ANA		\checkmark	А	AA
2021	0.361			Leader
2022	0.333			
Cathay Pacif	ìc	\checkmark	В	NA
2021	0.491			
2022	0.351			
Korean Air		NO	С	BBB
2021	0.537			Average
2022	0.497			
Singapore A	irlines	\checkmark	С	A Average
2021	0.380			
2022	0.345			
Qatar Airwa	ys	NO	NA	NA
2021	NO) 0.060			
2022	0.433			
Top-rank	ed airlines, not	exceeding th	e CTK/EM	P threshold
Names		TCFD	CDP	MSCI
American Ai	rlines	\checkmark	A-	NA
Delta Airline	s	NO	В	AA Leader
United Airlin	nes	NO	В	NA

Table 4: Airlines' signatures (☑) and ratings

Sources: Each website as of October 2023

Of course, CO_2 emissions include external factors that cannot be solved by the airlines' independent efforts. This is because the emissions include various activities in companies' upstream to downstream in addition to the market expansion of rising demand.

However, the factors that contribute to the establishment of the EKC hypothesis are the result of the interaction of the following three points other than endogenous airlines' efforts, which have been strengthened and gained more attention in the aviation industry in recent years.

The fundamental factor prior to the following three deciding factors is the airlines' endogenous efforts as members of society. In the first place, all airlines, whether state-owned or private, are a collection of citizens. As citizens' interest in advancing environmental conservation and social contributions rises, discussions on ESG-oriented issues within airlines will naturally increase. Subsequently, both management and employees will pursue more ESG-oriented strategies and actions. For example, shifting from prioritizing sales and name recognition in the growth phase to emphasizing ESG activities in the mature phase. In addition, expensive, high-performance, and state-of-the-art technologies and equipment are introduced based on elevated access to financing in more favorable conditions due to increased credibility and name recognition.

Therefore, the following three points are considered to be determinants:

- 1. Tighter emissions controls for air transport
- 2. Investors' emphasis on ESG; and
- 3. Assessments and guidelines by rating agencies and economic and environmental organizations.

First, a series of tighter controls affecting airlines' CO₂ emissions measures have been adopted by the UN, the European Union (EU), and industry associations. In alignment with the goals of the Paris Agreement adopted in 2015, the 39th Assembly of the ICAO of the UN agreed in 2016 on a new global market-based measure to control CO2 emissions from international aviation, announcing that the implementation of the Carbon Offsetting and Reduction Scheme for International Aviation (CORSIA) would begin with a pilot phase from 2021 through 2023 (ICAO, 2022; 2023a; 2023b). Then, in 2022, the 41st Assembly of the ICAO agreed on a longterm target of net zero carbon emissions in international aviation by 2050. In particular, Resolution A41-22 of ICAO stipulated that the pilot phase of CORSIA applies from 2021 through 2023 in nations that have volunteered to participate in the scheme. States participating in this phase may determine the basis of operators' offsetting requirements. The resolution also stipulated that the first phase from 2024 to 2026 and the second phase from 2027 to 2035 applies to all nations.

In alignment with the goals of the Paris Agreement and the ICAO's series of resolutions, the 77th Annual General Meeting (AGM) of IATA also approved a resolution for the global air transport industry to achieve net zero carbon emissions by 2050 (IATA, 2021). The 79th AGM in 2021 unveiled a series of roadmaps for aviation to achieve net zero carbon emissions. Press Release No. 26 of June 4,

2023 from the 79th AGM highlighted each roadmap, including the development of more efficient aircraft and engines and the steps required to enable aircraft powered by 100% sustainable aviation fuel (SAF), hydrogen, or batteries. The press release also referred to energy and new fuel infrastructure at airports to facilitate the use of aircraft powered by SAF or hydrogen. The press release also highlighted the importance of financing the cumulative 5 trillion USD needed for aviation to achieve net zero by 2050. Financing issues are discussed further below.

Moreover, consistent with ICAO decisions, the EU extended the EU Emission Trading System to the aviation sector in 2012 through a series of Directives, including

- Directive 2003/87/EC "establishing a scheme for greenhouse gas emission allowance trading within the Community"
- Directive 2008/101/EC "to include aviation activities in the scheme for greenhouse gas emission allowance trading within the Community," and
- Directive 2023/958 "as regards aviation's contribution to the Union's economy-wide emission reduction target and the appropriate implementation of a global market-based measure."

The second deciding factor is increased investor emphasis on ESG. This growing sentiment among investors functions as a driving force to advance airlines' environmental conservation activities, particularly through financing requirements, such as loans and underwriting of securities and bonds.

In particular, disclosure is important in scoring. Airlines that lack appropriate ESG information disclosure face challenges in raising funds through the issuance of bonds and securities, bank financing with more favorable terms, and recruiting human resources. In addition, disclosure necessitates the formulation and execution of corporate strategies that are worthy of disclosure and the promotion of ESG-activities, such as participation and commitment to global ESG initiatives. Furthermore, data regarding whether airlines signify and associated ratings are disclosed on sponsoring organizations' websites. As a result, airlines are driven to compete with rivals in terms of disclosure.

Among ESG initiatives, the influence of the UN Principles for Responsible Investment (PRI) has been increasing (PRI, 2022). Signatory investors are bound by the associated Six Principles. For example, "We (signatory investors) will incorporate ESG issues into investment analysis and decision-making processes" (Principle 1), and "We will seek appropriate disclosure on ESG issues by the entities in which we invest" (Principle 3). Consequently, the Principles require signatory investors, including life and nonlife insurance companies, asset managers, and pension funds to make ESG-conscious investment and holding decisions, disclose information to investors, and even obligate disclosures from the investors themselves. The number of signatory investors increased globally from 63 in 2006 (start year) to 5319 by the end of 2022, and 5372 as of June 30, 2023. Furthermore, the total amount of assets under management rose from 6.5 trillion USD in 2006 to 121 trillion USD as of June 2023.

Of the airlines that have surpassed the turning points, focusing on ANA in Japan, the major shareholders that are signatories of the UNPRI are Tokio Marine & Nichido Fire Insurance (5th in terms of shareholding) and Nippon Life Insurance (7th in terms of shareholding). These signatories exercise a certain degree of influence on ESG management.

In recent years, the issuance of environment-related bonds, known as green bonds, and sustainable, or social, bonds, which are related to ESG issues overall, have also been attracting attention. In 2018, ANA became the first airline in the world to issue a green bond at an amount of JPY 10 billion (68 million USD) with a maturity of 10 years. ANA also issued a social bond of JPY 5 billion in 2019 and a sustainability bond of JPY 20 billion in 2021. Moreover, in 2014, ANA agreed to set favorable financing terms according to the results of an ESG disclosure and sustainability implementation assessment prepared by Sumitomo Mitsui Banking Corporation. Furthermore, Korean Air and Cathay Pacific issued ESG-related bonds in 2021 and 2022, respectively, indicating that these funds contributed to the EKC hypothesis through investment in environmental conservation.

The third deciding factor is assessments and guidelines from rating agencies and economic and environmental organizations. Airlines have been forced to compete in terms of nonfinancial information with industry competitors and other industries, particularly concerning environmental ratings. The ratings and initiatives detailed below are also relatively large and influential.

- Task Force on Climate-related Financial Disclosures (TCFD): This task force examines and recommends climate-related information disclosure and targets; 4,885 companies as of October 2023 (TCFD, 2023)
- 2. The CDP (formerly known as Carbon Disclosure Project) advocates disclosing information on climate change mitigation, water security, and forests while maintaining consistency with the TCFD. More than 23,000 companies worldwide will disclose environmental information using CDP questionnaires by 2023. Assets under management by these firms total 136 trillion USD (CDP, 2023).
- 3. Morgan Stanley Capital International (MSCI) ESG Ratings is an index of global research affiliated with Morgan Stanley that covers approximately 2900 companies (MSCI, 2023).

Table 4 presents the signatories and ratings of the five airlines that exceeded the CTK/EMP threshold in Table 3 and the top-ranked airlines by passengers in 2022 that have not yet exceeded the threshold.

The Japanese transport sector also indicates invisible competition for environment-related ratings between different modes of transport, including airlines and even railway companies. For example, Table 5 shows the ratings of ANA, which exceeded the standard values and JAL, which did not exceed the standard values, and the ratings of major railroad companies.

The annual article entitled The SDG Company Ranking Top 500 that is published by Toyo Keizai—one of the bestselling weekly economic magazines—is also influential in Japan. Toyo Keizai

Table 5: Airlines versus major railway companies in Japan

Company name	TCFD	CDP	MSCI
ANA	\checkmark	А	AA Leader
JAL	\checkmark	А	BBB Average
Central Japan Railway	\checkmark	В	BBB Average
East Japan Railway	\checkmark	A-	A Average
West Japan Railway	\checkmark	В	AA Leader

Sources: Each website as of October 2023

(2021) placed ANA in the 40th position, while JAL is ranked below 500, and East Japan Railway is the highest ranked railway company, in 134th place.

The result indicates that competition is occurring in terms of transport and financial performance as well as nonfinancial environmental scores. Although ESG/SDGs scores can be considered arbitrary, as argued in Section 2.2, and it is inappropriate to conduct a purely academic analysis of such scores, a good score contributes to improving companies' external image and is advantageous for recruiting human resources.

The ESG-oriented guidelines of Keidanren (the Japan Business Federation) are also worth mentioning. Keidanren is the most influential business organization in Japan. A total of 1699 Japanese listed companies, including Toyota Motor Corporation and two of the largest domestic airlines, ANA and JAL, are members of Keidanren. Keidanren also makes policy recommendations regarding economic and environmental issues and issues binding corporate guidelines, including an expulsion clause for members.

Most notably, Keidanren revised its Charter of Corporate Behavior for the achievement of SDGs in 2017 (Keidanren, 2017). "As good corporate citizens, we [member companies] will actively participate in society and contribute to its development," the charter states, in addition to "We will promote social responsibility initiatives through ESG-conscious management," and "We will work to achieve a sustainable society." Keidanren also shares ESG best practices. For example, while airlines and railway companies compete with one another, they share ESG-related knowledge with competitors.

Similar associations include, the Singapore Business Federation, which includes about 30 member airlines with offices in Singapore, including Singapore Airlines, ANA's cargo subsidiaries, and Cathay Pacific, and shares ESG activities and knowledge.

Furthermore, member airlines of the three major alliances— Star Alliance, SkyTeam, and oneworld—share knowledge on environmental conservation based on guidelines from the ICAO and other organizations.

It is essential to examine the reasons why certain combinations are significant in the EKC hypothesis, even if it is difficult to prove all combinations mathematically. For example, in the SCP1+2/EMP–CTK/EMP combination, the reduction of CO₂ emissions is an easily understandable target that appeals to investors. For example, the green bonds issued by ANA were used to finance the

construction of ANA's training center. The facility was designed to be environmentally friendly by introducing solar power generation, LED lighting fixtures, highly insulated and airtight pair glass, rooftop greenery, natural ventilation, high-efficiency heat source equipment, and a building energy management system. These investments are considered to have contributed to the EKC hypothesis.

Moreover, firms that emphasize ESG engagement have an advantage in recruiting over other firms. A survey by the major Japanese recruiting firm Disco (2022) targeting university students concluded that a company's social contribution, including environmental conservation, influences job selection (number of respondents: 1024; response rate: unpublished). When asked whether a company's positive approach to ESG/SDGs affected job seekers' choice of company, 12.2% chose "very influential" and 39.2% chose "influential" (51.4% total); thus, one of the deciding factors is a rise in citizens' professional ethics and willingness to contribute to environmental conservation and society.

In addition, a survey on university students' attitudes conducted in May 2020 by the Japan Research Institute, a leading think tank in Japan, revealed that when asked about "willingness to work in companies that address environmental and social issues," 11.5% of university students answered "very willing" and 43.8% answered "somewhat willing," for a total of 55.3% (400 respondents; response rate unknown).

In summary, ESG/SDGs appeal to investors and potential job applicants, and airlines must continue to increase strategic focus on these considerations.

4. CONCLUSIONS AND IMPLICATIONS

The regression analyses conducted in this study confirmed the EKC hypothesis in 2019, 2020, 2021, and 2022, revealing the validity of 11 cases (11.1%) in 2019, 13 (13.1%) in 2020, 6 (6.1%) in 2021, and 3 (3.0%) in 2022 considering the 38 leading airlines' financial performance and environmental impacts.

Moreover, the deciding factors, including fundamental efforts by airlines themselves supporting the EKC hypothesis are the result of the interaction of three considerations that have been increasingly encouraged and promoted in the airline industry in recent years: (1) tighter emissions controls for air transport, (2) investors' emphasis on ESG, and (3) assessments and guidelines by rating agencies and economic and environmental organizations.

Undoubtedly, additional issues remain to be examined. For example, it is crucial to further consider why only some cases in the EKC hypothesis and in the inverted N-shaped test are significant, whereas others are not. Long-term verification is also needed because environmental statistics are subject to fluctuation and revision. Additionally, airlines themselves, like the railways, face various challenges, such as abuse of monopolistic market power, improving corporate governance, protecting personal data, and energy savings. However, the emergence of the turning points in Figure 1 indicates the start of a decoupling of growth and environmental impact. Hence, increasing Scope 1 and 2 CO₂ emissions per employee (SCP1+2/EMP) and cargo ton-kilometers per employee (CTK/EMP) to the thresholds (i.e., JPY 3.36–3.61) in the EKC, can serve as guidelines or benchmarks for airlines that have not reached these levels for decoupling. As the sales and emissions of the airlines analyzed in this study correspond to single countries, ESG-oriented management and increasing CTK/EMP to the thresholds can ultimately contribute to domestic and global environmental conservation.

Moreover, an approach that focuses on ESG and CTK/EMP demonstrated in this study contributes to expanding the research frontier of environmental economics and industrial organization theory. Therefore, it is essential that the academic community continue to investigate the relationship between growth and environmental conservation from multiple industrial perspectives.

REFERENCES

- Aeroflot. (2023), ESG Report 2022. Available from: https://ir.aeroflot. com/fileadmin/user_upload/files/rus/reports/socreport/Aeroflot_ Csr_22_ENG.pdf [Last accessed on 2023 Aug 12].
- Aeromexico. (2023), Sustainability Report 2022. Available from: https://aeromexico.com/cms/sites/default/files/2023-07/informe_ sostenibilidad_am_en_2022.pdf [Last accessed on 2023 Aug 12].
- Air Canada. (2023), 2022 Corporates Sustainability Report. Available from: https://www.aircanada.com/content/dam/aircanada/portal/ documents/PDF/en/corporate-sustainability/2022-cs-report.pdf [Last accessed on 2023 Aug 12].
- Air China. (2023), Corporate Social Responsible Report 2022. Available from: https://www.airchina.com.cn/en/images/investor_relations/20 23/04/27/7856bf01b5f53170769788937bffb4da.pdf [Last accessed on 2023 Aug 07].
- Air France. (2023), Universal Registration Document and Annual Financial Report 2022. Available from: https://www.airfranceklm. com/sites/default/files/2023-04/Afk_Urd_2022_Va_24-04-23.pdf [Last accessed on 2023 Aug 07].
- Airline Business. (2020), p.47, DVV Media International Limited, London, UK.
- Airline Business. (2021), p.50, DVV Media International Limited, London, UK.
- Airline Business. (2023), p.49, DVV Media International Limited, London, UK.
- Air New Zealand. (2023), Sustainability Report 2022. Available from: https://p-airnz.com/cms/assets/PDFs/2023-air-new-zealandsustainability-report-final.pdf [Last accessed on 2023 Aug 12].
- Alaska Airlines. (2023), 2022 Sustainability Report. Available from: https://news.alaskaair.com/alaska-airlines/alaska-airlines-2022sustainability-report [Last accessed on 2023 Aug 12].
- American Airlines. (2022), Sustainability Report 2022. Available from: https://s202.q4cdn.com/986123435/files/images/esg/aasustainability-report-2022.pdf [Last accessed on 2023 Aug 07].
- All Nippon Airways (ANA). (2023a), Annual Securities Report 2022. Availabl;e from: https://www.ana.co.jp/group/investors/irdata/report [Last accessed on 2022 Aug 08].
- All Nippon Airways. (2023b), ANA Group Environmental Data 2022. Available from: https://www.ana.co.jp/group/csr/data [Last accessed on 2023 Aug 08].
- All Nippon Airways. (2023c), Available from: https://www.ana.co.jp/

group/csr/environment/operating [Last accessed on 2023 Oct 04].

- Benoit Mougenot, B., Durand Santa María, R., Koc Olcese, C. (2022), Testing the environmental Kuznets curve hypothesis: An empirical study for Peru. International Journal of Energy Economics and Policy, 12(1), 193-199.
- British Airways. (2023), Annual Report and Accounts Year ended 31 December 2022. Available from: https://www.iairgroup.com/~/media/Files/I/IAG/annual-reports/british-airways-annual-report-and-accounts-2022pdf [Last accessed on 2023 Aug 12].
- Cargolux. (2022), Corporates Social Responsibility 2021. Available from: https://www.cargolux.com/media/xogebwih/csrreport2021.pdf [Last accessed on 2023 Aug 12].
- Cathay Pacific Airways. (2023), Sustainable Development Report 2022. Available from: https://sustainability.cathaypacific.com/wp-content/uploads/2023/04/cathay-pacific_sustainable-development-report-2022_En.pdf accessed [Last accessed on 2023 Aug 07].
- Chiambaretto, P., Mayenc, E., Chappert, H., Engsig, J., Anne-Sophie, F., Le Roy, F. (2021), Where does flygskam come from? The role of citizens' lack of knowledge of the environmental impact of air transport in explaining the development of flight shame. Journal of Air Transport Management, 93, 102049.
- China Eastern Airlines. (2023), Corporate Social Responsibility and ESG Report 2022. Available from: https://www.airlines/intoeasternairlines/ investorrelations/ceair.com/global/en_static/aboutchinaeastern socialresponsibility/202305/p020230504348301839036.pdf [Last accessed on 2023 Aug 07].
- China Southern Airlines. (2023), Corporate Social Responsibility Report 2022. Available from: https://www.csair.com/en/about/investor/ qitabaogao/2023/resource/6aeceacd3b9c724bc15ee9f8f50423ab. pdf [Last accessed on 2023 Aug 07].
- CDP. (2023), Companies Scores. Available from: https://www.cdp.net/ en/companies/companies-scores [Last accessed on 2023 Nov 15].
- Chen, C., Su, C., Chen, M. (2022), Understanding how ESG-focused airlines reduce the impact of the COVID-19 pandemic on stock returns. Journal of Air Transport Management, 102(2022), 102229.
- Climate Bond Initiative. (2022), Market Date. Available from: https:// www.climatebonds.et/market/data [Last accessed on 2022 Dec 24].
- Csereklyei, Z., Mar Rubio-Varas., M.D., Stern, D.I. (2017), Energy and economic growth: The stylized facts. Energy Journal, 37(2), 223-255.
- Delta Airlines. (2023), 2022 ESG Report. Available from: https://news. delta.com/sites/default/files/2023-04/delta_esgreport2022_0.pdf [Last accessed on 2023 Aug 07].
- DHL. (2023), ESG Presentation 2022. Available from: https://group. dhl.com/content/dam/deutschepostdhl/en/media-center/investors/ documents/presentations/2022/DPDHL-2022-ESG-presentation.pdf [Last accessed on 2023 Aug 07].
- Disco. (2022), Survey of Job Hunters on Company Choice and the SDGs. Available from: https://www.disc.co.jp/press_release/7937 [Last accessed on 2023 May 07].
- Dobruszkes, F., Efthymiou, M. (2020), When environmental indicators are not neutral: Assessing aircraft noise assessment in Europe. Journal of Air Transport Management, 88, 101861.
- Dube, K., Nhamo, G., Chikodzi, D. (2021), COVID-19 pandemic and prospects for recovery of the global aviation industry. Journal of Air Transport Management. 92, 102022.
- Easyjet Airline. (2023), Annual Report and Accounts 2022. Available from: https://corporate.easyjet.com/files/shareholder_docs/2023/ annual-report-2022.pdf [Last accessed on 2023 Aug 07].
- Emirates Airlines. (2023), Annual Report 2022-2023. Available from: https://c.ekstatic.net/ecl/documents/annual-report/2022-2023.pdf [Last accessed on 2023 Oct 10].

Etihad Airways. (2023), Sustainability Report 2022. Available from: https://www.etihad.com/content/dam/eag/etihadairways/etihadcom/

Global/pdf/etihad-sustainability-report-2022.pdf [Last accessed on 2023 Aug 12].

- EUR-Lex. Directive 2003/87/EC of the European Parliament and of the Council of 13 October 2003 Establishing a scheme for Greenhouse Gas Emission Allowance Trading within the Community and Amending Council Directive 96/61/EC. Available from: https://eurlex.europa.eu/legal-content/EN/TXT/?uri=celex%3A32003L0087 [Last accessed on 2023 Oct 11].
- EUR-Lex. Directive 2008/101/EC of the European Parliament and of the Council of 19 November 2008 Amending Directive 2003/87/EC so as to Include Aviation Activities in the Scheme for Greenhouse Gas Emission Allowance Trading within the Community. Available from: https://eur-lex.europa.eu/legal-content/EN/ TXT/?uri=celex%3A32008L0101 [Last accessed on 2023 Oct 11].
- EUR-LEX. Directive 2023/958 of the European Parliament and of the Council of 10 May 2023 amending Directive 2003/87/EC as Regards Aviation's Contribution to the Union's Economy-wide Emission Reduction Target and the Appropriate Implementation of a Global Market-Based Measure. Available from: https://eur-lex.europa.eu/ eli/dir/2023/958/oj [Last accessed on 2023 Oct 11].
- European Commission. (2022), Emissions Database for Global Atmospheric Research (EDGAR). Available from: https://edgar. jrc.ec.europa.eu/country profile [Last accessed on 2023 Mar 07].
- European Commission. (2023), Development of EU ETS (2005-2020). Available from: https://climate.ec.europa.eu/eu-action/eu-emissionstrading-system-eu-ets/development-eu-ets-2005-2020_en [Last accessed on 2023 Oct 11].
- Environment Agency of the US. (2021), Scope 1 and Scope 2 Inventory Guidance. Available from: https://www.epa.gov/climateleadership/ scope-1-and-scope-2-inventory-guidance [Last accessed on 2021 Nov 08].
- FedEx. (2023), ESG Report 2022. Available from: https://www.fedex. com/content/dam/fedex/us-united-states/sustainability/gcrs/ fedex_2023_esg_report.pdf [Last accessed on 2023 Aug 07].
- Finnair. (2023), Annual Report 2022. Available from: https://investors. finnair.com/~/media/files/f/finnair-ir/documents/en/reports-andpresentation/2023/annual-report-2022.pdf [Last accessed on 2023 Aug 07].
- Galeotti, M., Manera, M., Lanza, A. (2009), On the robustness of robustness checks of the environmental Kuznets curve hypothesis. Environmental and Resource Economics, 42, 551-574.
- Gopakumar, G., Jaiswa, R., Parashar, M. (2022), Analysis of the existence of environmental Kuznets Curve: Evidence from India. International Journal of Energy Economics and Policy, 12(1), 177-187.
- Grossman, G.M., Krueger, A.B. (1991), Environmental impacts of a North American Free Trade Agreement; NBER Working Paper Series 3914. National Bureau of Economic Research: Cambridge, MA.
- International Air Transport Association (IATA). (2021). Available from: https://www.iata.org/en/pressroom/pressroom-archive/2021releases/2021-10-04-03 [Last accessed on 2023 Oct 04].
- IATA. Available from: https://www.iata.org/en/about/members/fees [Last accessed on 2023 Oct 12].
- International Civil Aviation Organization (ICAO). The Convention on International Civil Aviation, DOC 7300/9. Available from: https:// www.icao.int/publications/pages/doc7300.aspx [Last accessed on 2023 Oct 04].
- ICAO. (2016). Available from: https://www.icao.int/newsroom/pages/ historic-agreement-reached-to-mitigate-international-aviationemissions.aspx [Last accessed on 2023 Oct 04].
- ICAO. (2022). Available from: https://www.icao.int/newsroom/pages/ states-adopts-netzero-2050-aspirational-goal-for-international-flightoperations.aspx [Last accessed on 2023 Oct 04].
- ICAO. (2023a). Available from: https://www.icao.int/environmental-

protection/CORSIA/pages/default.aspx [Last accessed on 2023 Oct 04].

- ICAO. (2023b). Available from: https://www.iata.org/en/pressroom/2023releases/2023-06-04-03
- Iberia. (2023), Sustainability Report 2022. Available from: https://grupo. com/contents/archives/475/109/pdfcontent/475_109_1688477089. pdf [Last accessed on 2023 Aug 07].
- International Airlines Group. (2023), IAG Annual Reports and Accounts 2022. Available from: https://www.iairgroup.com/~/media/files/i/iag/annual-reports/iag-annual-reports/en/annual-report-and-accounts-2022.pdf [Last accessed on 2023 Aug 07].
- IndiGo. (2023), Annual Report 2022-2023. Available from: https:// www.goindigo.in/content/dam/goindigo/investor-relations/annualreport/2022-23/annual-report-2023-24.pdf [Last accessed on 2023 Aug 12].
- Ikuta, T., Fujii, H. (2020), Research perspectives on corporate nonfinancial disclosure and ESG management, environmental economics and policy studies. Japan Society for Environmental Economics and Policy Studies, 13(2), 44-56.
- Japan Airlines. (2023b), JAL Report 2023. Available from: https://www. jal.com/ja/sustainability/report/pdf/index_2023b.pdf?231018 [Last accessed on 2023 Oct 24].
- Japan Institute of Research. (2020), Youth Attitudes Survey Attitudes Towards ESG, SDGs, and Careers. Available from: https://www. jri.co.jp/medialibrary/file/column/opinion/detail/200813report.pdf [Last accessed on 2023 May 07].
- Jetblue Airways. (2022), Environmental Social Governance Report 2021. Available from: https://www.jetblue.com/magnoliapublic/dam/ ui-assets/p/2021_JetBlue_ESG_reportingv3.pdf [Last accessed on 2023 Aug 07].
- KLM Royal Dutch Airlines. (2023), Annual Report 2022. Available from: https://www.klmannualreport.com/wp-content/uploads/2023/04/ klm-annual-report-2022.pdf [Last accessed on 2023 Aug 12].
- Korean Air. (2023), ESG Report 2023. Available from: https:// www.koreanair.com/content/dam/koreanair/ko/footer/about-us/ sustainable-management/report/2023_korean%20air%20esg%20 report en.pdf [Last accessed on 2023 Aug 12].
- LATAM Airlines. (2023), Integrated Report 2022. Available from: https:// www.latamairlinesgroup.net/news-release/news-release-details/ annual-integrated-report-2022 [Last accessed on 2023 Aug 07].
- Linden. E. (2021), Pandemics and environmental shocks: What aviation managers should learn from COVID-19 for long-term planning. Journal of Air Transport Management, 90, 101944.
- Lufthansa Group. (2023), Sustainability 2022 Fact Sheet. Available from: https://www.lufthansagroup.com/media/downloads/en/ responsibility/lh-factsheet-sustainability-2022pdf [Last accessed 2023 Aug 12].
- Keidanren. (2017), Charter of Corporate Behavior. Available from: https:// www.keidanren.or.jp/policy/cgcb/charter2017 [Last accessed on 2022 Oct 31].
- Markandya, A., Golub, A., Pedroso-Galinato, S. (2006), Empirical analysis of national income and SO₂ emissions in selected European countries. Environmental and Resource Economics, 35, 221-257.
- MSCI. (2023), ESG Ratings & Corporate Search Tool. Available from: https://www.msci.com/our-solutions/esg-investing/esg-ratings/ esg-ratings-corporate-search-tool [Last accessed on 2023 Oct 14].
- One World. Available from: https://www.oneworld.com/sustainability [Last accessed on 2023 Nov 15].
- Panayotou, T. (1997), Demystifying the Environmental Kuznets curve: Turning a black box into a policy tool. Environment and Development Economics, 2(4), 465-484.
- Perman, R., Stern, D.I. (1999), Evidence from panel unit root and cointegration tests that the Environmental Kuznets Curve does not

exist. Australian Journal of Agricultural and Resource Economics, 47(3), 325-347.

- Principles for Responsible Investment (PRI). (2022), Signatories. Available from: https://www.unpri.org/signatories/signatoryresources/signatory-directory [Last accessed on 2023 Oct 14].
- Qantas Group. (2023), Sustainability Report 2023. Available from: https://investor.qantas.com/formbuilder/_resource/_module/ doLLG5ufYkCyEPjF1tpgyw/file/annual-reports/qan_2023_ sustainability report.pdf [Last accessed on 2023 Aug 07].
- Qatar Airways. (2022), Sustainability Report 2021. Available from: https://www.qatarairways.com/press-releases/en-ww/215116-qatarairways-group-releases-2021-sustainability-report [Last accessed on 2023 Aug 07].
- Ryanair. (2023), Sustainability Report 2023. Available from: https:// corporate.ryanair.com/wp-content/uploads/2023/07/ryanair-2023sustainability-report.pdf [Last accessed on 2023 Aug 07].
- Scandinavian Airlines. (2023), Annual and Sustainability Report 2022. Available from: https://www.sasgroup.net/files/Main/290/3701838/ sas-annual-and-sustainability-report-fy-2022.pdf [Last accessed on 2023 Aug 07].
- Selden, T.M., Song, D. (1999), Environmental quality and development: Is there a Kuznets curve for air pollution? Journal of Environmental Economics and Management, 27, 147-162.
- Singapore Airlines. (2023), Sustainability Report FY2022-2023. Available from: https://www.singaporeair.com/saar5/pdf/investor-relations/ annual-report/sustainabilityreport2223.pdf [Last accessed on 2023 Aug 12].
- Singapore Business Foundation. (2023). Available from: https://www. sbf.org.sg/what-we-do/jobs-and-skills/sustainable-employment [Last accessed on 2023 Nov 15].
- Skyteam. Available from: https://www.skyteam.com/en/sustainability [Last accessed on 2023 Nov 15].
- Sorgea, L., Neumann, A. (2020), Beyond the inverted U-shape: Challenging the long-term relationship of the environmental Kuznets curve hypothesis. Economics of Energy and Environmental Policy, 9(2), 165-179.
- Southwest Airlines. (2023), 2022 One Report. Available from: https:// www.southwest.com/assets/pdfs/communications/one-reports/ southwest-airlines-2022-one-report.pdf [Last accessed on 2023 Aug 07].

- Star Alliance. Available from: https://www.staralliance.com/ja/ sustainability [Last accessed on 2023 Nov 15].
- Stern, D.I., Common, M.S. (2001), Is there an environmental Kuznets curve for sulfur? Journal of Environmental Economics and Management, 41, 162-178.
- Task Force on Climate-related Financial Disclosures (TCFD). (2023), Search. Available from: https://www.fsb-tcfd.org/supporters [Last accessed on 2023 Oct 14].
- Tanrıverdi., G., Merkert, R., Karamas, Ç., Asker, V. (2023), Using multicriteria performance measurement models to evaluate the financial, operational and environmental sustainability of airlines. Journal of Air Transport Management, 113, 102456.
- Tsujimoto, M. (2022), Achievement of both growth andenvironmental conservation by digital platform providers. International Journal of Energy Economics and Policy, 12(4), 78-86.
- Tsujimoto, M. (2023), Public utilities' corporate growth and environmental conservation: Evidence from Japan. International Journal of Energy Economics and Policy, 13(4), 404-422.
- Toyo Keizai Inc. (2021), Weekly Tokyo Keizai. Available from: https:// str.toyokeizai.net/magazine/toyo/20210628 [Last accessed on 2023 Oct 16].
- Turkish Airlines. (2022), 2022 Sustainability Factsheet Reviews. Available from: https://investor.turkishairlines.com/documents/ sustainability/2022-sustainability-factsheet-reviews.pdf [Last accessed on 2023 Aug 07].
- United Airlines. (2023), Corporate Responsible Report 2022. Available from: https://crreport.united.com/documents/2022/United-2022-environmental-sustainability.pdf?v=20231002, [Last accessed on 2023 Aug 07].
- United Parcel Service. (2023), 2022 Global Reporting Initiative. Available from: https://investors.ups.com/_assets/ups/files/pages/ups/db/1149/ description/ups_sustainability_strategy_.pdf [Last accessed on 2023 Aug 07].
- World Bank. (1992), World development Report 1992, Washington, D.C: World Bank.
- Yuyama, T. (2019), Current Status and Issues Surrounding Performance Evaluation of ESG Investments, GRASPP Working Paper Series of the University of Tokyo. Available from: https://www.pp.u-tokyo. ac.jp/research/research-outputs/discussion-paper-series [Last accessed on 2022 Feb 08].

APPENDIX

Table A1: The 38 airlines names

Asia-Pacific - 11
Air China, Air New Zealand, All Nippon Airways Cathay Pacific,
China Eastern Airlines,
China Southern Airlines, IndiGo, Japan Airlines, Korean Air,
Singapore Airlines, Qantas,
Europe - 13
Aeroflot, Air France, British Airways, Cargo Lux, DHL, easyJet
Airline, Finnair, Iberia,
KLM Royal Dutch Airlines, Lufthansa, Ryan Air, Scandinavian
Airlines, Turkish Airlines
Latin America - 2
Aero Mexico, LATAM Airlines
Middle East - 3
Etihad Airways, Emirates Airlines, Qatar Airways,
North America - 9
Air Canada, Alaska Airlines,
American Airlines, Delta Airlines, FedEx,
Jet Blue Airways, South West Airlines,
United Airlines, United Parcel Service

Corporation, Group, etc., are omitted for simplicity

Constant (P) x (P) x^2 (p) x	Constant	(P)	X	(P)	X ²	(d)	X ³
2019							
1-1) SCP1-RPK	1,184,015.735	0.374	108.657	1.860E-14			
	7,331,721.932	0.003	155.617	1.527E-05			
1-5) SCP1-UPK	9,210,661.635	1.815E-04 0.704	0.434 25 015	1.951E-04			
2-7) SCF2-CIN	-24,217.743 108 450 813	0.04	0769	0.330E-04			
2-4) 3CI 2-12MI 3-1) SCP1+2-RPK	1.506.006.824	0.256	109.193	4.2/11-02 1.140E-13			
	6,751,033.725	0.006	180.109	6.225E-06			
3-5) SCP1+2-OPR	9,584,204.230	4.879E-04	0.416	7.852E-04			
4-6) SCP1/PAX-EMP/PAX	141.068	0.029	281.750	9.059E-04			
4-7) SCP1/PAX-OPR/PAX	2.571	0.965	1.197	8.423E-07			
6-6) SCP1+2/PAX-EMP/PAX	156.286	0.034	274.913	0.004			
6-7) SCP1+2/PAX-OPR/PAX	-16.245	0.818	1.280	8.141E-06			
7 10) SCP1/EMP-KPK/EMP	102./1/ 200 876	0.01/ 0.8775 10	11.845 187 073	4.981E-U0 1 615E 08			
7-10) SCI 1/12/04 - CIN LIVII 8-9) SCP2/FMP-PA X/FMP	-6.367	0.235	6.221	0.036			
8-11) SCP2/EMP-OPR/EMP	-6.610	0.065	0.025	0.001			
9-8) SCP1+2/EMP-RPK/EMP	33.054	0.622	114.107	8.831E-08			
9-10) SCP1+2/EMP-CTK/EMP	398.014	8.613E-09	485.241	8.712E-08			
9-11) SCP1+2/EMP-OPR/EMP	156.205	0.015	0.727	1.948E-06			
*1-3) SCP1-CTK	5,222,752.927	0.190	3,899.599	6.656E-03	-0.199	0.023	
*1-4) SCP1-EMP	7,447,738.383	0.001	246.996	5.443E-06	-4.668E-04	5.247E-06	
*1-5) SCP1-OPR	-1256, 730.385	0.603	1.819	5.583E-08	-2.445E-08	3.252E-06	
2019							
*2-4) SCP2-EMP	-15,158.466	0.817	4.425	2.074E-03	-7.078E-06	0.007	
* 3-4) SCP1+2-EMP	7,902,524.575	0.002	246.809	1.730E-05	-4.668E-04	1.558E-05	
* 3-5) SCP1+2-0PK	-1,339,132.800	0.620	1.848	1.4/9E-0/	-2.491E-08	0.929E-U2	
*4-6) SCP1/PAX-EMP/PAX *6_6) SCP1+2/PA V_EM/P/PA V	-43.581	0.649	067 777	1.230E-03	1/2.22-	0.023	
*7_8) SCF1+2/FAA-EMF/FAA *7_8) SCP1/FMP_RPK/FMP	-102 954	0.404	271.100	2./UUE-US 2.793E-05	-13 151	CZU.U CDU.U	
*8-9) SCP2/FMP-PA X/FMP	26.269	0.022	-33,524	1.131E-02	10:021	0.003	
*8-11) SCP2/EMP-OPR/EMP	6.641	0.076	-0.037	9.891E-03	5.270E-05	4.454E-05	
*9-10) SCP1+2/EMP-CTK/EMP	232.649	5.206E-05	1,718.234	8.967E-07	-355.066	6.514E-05	
*9-11) SCP1+2/EMP-OPR/EMP	4.607	0.954	1.432	5.717E-05	-0.001	0.016	
1-4) SCP1-EMP	2,822,026.739	0.188	491.938	3.508E-07	-0.002	5.506E-05	2.578E-09
*1-5) SCP1-OPR	6,197,668.796	0.026	0.269	5.335E-01	4.498E-08	0.014	-7.778E-16
*2-4) SCP2-EMP	106,495.204	0.116	-1.927	3.861E-01	3.958E-05	0.010	-6.660E-11
3-4) SCP1+2-EMP	3,343,059.322	0.160	484.876	1.984E-06	-2.215E-03	1.805E-04	2.496E-09
*3-5) SCP1+2-OPR	6,445,635.662	0.042	0.255	5.973E-01	4.520E-08	0.024	-7.779E-16
8-9) SCP2/EMP-PAX/EMP	-28.028	0.047	74.569	4.760E-03	-52.739	5.796E-04	10.776
*9-8) SCP1+2/EMP-RPK/EMP	521.356	0.018	-328.936	0.040	112.534	0.004	-8.304
9-10) SCP1+2/EMP-C1K/EMP 2020	131./22	0.040	oko.cc/,c	0.839E-04		CZU.U	I,444.814
1-1) SCP1-RPK	1 391 182 093	0.039	148 938	4 374F-14			
1-1) SCP1-PAX	3.709.746.669	8.779E-05	205.885	1.226E-08			
1-3) SCP1-CTK	5,903,129.392	1.767E-05	584.216	0.003			
2-1) SCP2-RPK	-9,111.498	0.638	1.602	5.781E-05			
2-2) SCP2-PAX	29,179.948	0.169	1.729	0.015			
(

(Contd...)

274

5) 5) 1)<	3-1) SCP1+2-RPK 3-2) SCP1+2-PAX 3-3) SCP1+2-CTK 4-6) SCP1/PAX-EMP/PAX 4-7) SCP1/PAX-OPR/PAX 5-6) SCP2/PAX-EMP/PAX	1,477,527.410	0.045	148.225	1.194E-12			
SEPTI-STANK SSEELed	5-6) SCP1+2-PAX 3-2) SCP1+2-PAX 3-3) SCP1+2-CTK 4-6) SCP1/PAX-EMP/PAX 4-7) SCP1/PAX-OPR/PAX 5-6) SCP2/PAX-EMP/PAX	1,4/1,2/2,1/4,1		140.44J	1.1741-12			
SEPTI-STOK Coll.20860 2.55E-16 56.110 0.000 SEPTI-STOK Coll.20860 2.55E-16 50.110 0.000 SEPTI-STOK Coll.2086 1.54 0.005 0.006 SEPTI-STOK CORRENX 1.63 0.05 0.006 0.066 SEPTI-STOK CORRENX 1.63 0.05 1.015 0.006 SEPTI-STOK CORRENX 1.63 0.05 1.015 0.006 SEPTI-STOK CORRENX 1.63 0.05 0.006 0.065 SEPTI-STOK CORRENT 1.63 0.012 1.015 1.015 1.015 SEPTI-STOK CORRENT 2.0356 0.006 0.012 1.015 1.015 SEPTI-STOK CORRENT 2.0356 0.002 0.012 1.016 1.016 SEPTI-STOK CORRENT 2.0356 0.002 0.012 1.016 1.016 1.016 1.016 1.016 1.016 1.016 1.016 1.016 1.016 1.016 1.016 1.016 1.016 1.016 1.016 1.016 <	5-6) SCP1+2-CTK 3-3) SCP1+2-CTK 4-6) SCP1/PAX-EMP/PAX 4-7) SCP1/PAX-OPR/PAX 5-6) SCP2/PAX-EMP/PAX	2 853 761 000	0.070 DA	CC8 700	1 2205 07			
SEPTENCENER 0.031 0.040 0.060 <th0.01< th=""> 0.060 0.060</th0.01<>	5-6) SCP1/PAX-EMP/PAX 4-6) SCP1/PAX-OPR/PAX 5-6) SCP2/PAX-EMP/PAX	206.101,000,0	+0-770777	201.02	0.007			
SCTCTRAC ADDRESS JUD 10 JUD 10 <thjud 10<="" th=""> <t< td=""><td>4-0) SCP1/PAX-EMP/PAX 4-7) SCP1/PAX-OPR/PAX 5-6) SCP2/PAX-EMP/PAX</td><td>0,241,220.000</td><td>2.02/E-UJ</td><td>011.100</td><td>10000 C</td><td></td><td></td><td></td></t<></thjud>	4-0) SCP1/PAX-EMP/PAX 4-7) SCP1/PAX-OPR/PAX 5-6) SCP2/PAX-EMP/PAX	0,241,220.000	2.02/E-UJ	011.100	10000 C			
SCFT/RNAC COL C	5-6) SCP2/PAX-EMP/PAX	600.201	0.000	700.007	5.279E-UJ			
Servic Subscreent Construction Construction <thconstruction< th=""> Construct</thconstruction<>	0-0) OCF2/FAA-EINIF/FAA	208./UI	0.003	1004 1014	CU-3C2U.C			
SectorActive Network Like U/12 U005 U012 U005 U005 <thu12< th=""> U005 U005<td></td><td>COC.U</td><td>0.002 0.175</td><td>1.8/0</td><td>0.004</td><td></td><td></td><td></td></thu12<>		COC.U	0.002 0.175	1.8/0	0.004			
SCR TERPARKING 0.053 0.071 1.27511 2.259200 SCR TERPARKING 0.095 0.071 1.27511 2.259200 SCR TERPARKING 0.095 0.465 0.465 0.457 SCR TERPARKING 0.035 0.047 0.046 0.012 SCR TERPARKING 0.735 0.001 1.47244 0.001 SCR TERPARKING 1.7734 0.006 0.467 1.48054 SCR TERPARKING 1.7744 0.006 0.467 1.48054 SCR TERPARKING 1.7754 1.11264 2.07564 2.06754 SCR TERPARKING 1.7754 1.11264 2.0757 2.09556 SCR TERPARKING 1.7757 1.11264 2.0757 2.0957	2-1) SUP2/PAA-UPK/PAA	1.024 141 055	C/ 1.0	CUU.U	0.000 5 730E 05			
Sec FileNPAXEND 83.94 20005 14.205 9.1486-40 Sec FileNPAXEND 83.94 20356 1.442:0 9.1486-40 Sec FileNPAXEND 103.86 1.442:0 9.351.47 7.227:1 Sec FileNPAXEND 103.86 1.442:0 9.351.47 7.227:1 Sec FileNPAXEND 177.34 0.002 0.067 1.446:0 Sec FileNPAXEND 275.37 1.986:4 1.92.56 0.002 Sec FileNPAXEND 275.37 1.944:64 1.17.71 0.001 Sec FileNPAXEND 275.37 0.032 0.043 3.2356.66 0.001 Sec FileNPAXEND 275.75 1.9446.41 2.0076.46 0.001 Sec FileNPAXEND 2.056.66	0-0) SUP1+2/PAA-EMP/PAA	CC0.141	0.197	/10.617	0.239E-U0			
OSCITEMIC-TIKENIP DSDA L232240 DGCA L232240 L232240 L232240 DGCA L240240 DGCA L240240 L240240 <thl24010< th=""> <th< td=""><td>7-8) SCP1/EMIP-KPK/EMIP</td><td>507.201</td><td>0.030 2 055T 05</td><td>142.003</td><td>4./49E-08 0.128F-05</td><td></td><td></td><td></td></th<></thl24010<>	7-8) SCP1/EMIP-KPK/EMIP	507.201	0.030 2 055T 05	142.003	4./49E-08 0.128F-05			
NEXTEMP 33560 1412-09 337.141 1.227E-10 0.5 STUEMM-OREAR 0.035 0.015 0.005 0.005 0.5 STUEMM-OREAR 0.738 0.005 0.443 0.005 0.5 STUEMM-OREAR 0.738 0.707E-00 0.555 0.445 0.555E-07 0.5 STUEMM-OREAR 0.753 0.001 0.443 1.312E-04 1.312E-04 0.5 STUEMM-OREAR 0.707E-00 53.587 6.5 95E-07 -2.58E-06 -2.555E-06 0.5 STUEMM-OREAR 0.707E-00 53.5887 0.902 -1.487E-06 -2.555E-06 -2.555E-06 0.5 STUEMM-OREAR 0.707E-00 0.733 1.0127 0.001 0.012 -0.555E-06 -2.555E-06 -2.555E-06 -2.555E-06 -2.555E-06 -2.555E-06 -2.555E-06 -2.555E-06 -2.555E-06 <	7 100 CCP1/EMIP-PAX/EMIP	182.194	20-30C6-2	100.30/	9.138E-US			
Type Type <th< td=""><td>/-10) SCP1/EMP-C1K/EMP</td><td>203.866</td><td>I.442E-09</td><td>53/.14/</td><td>/.227E-15</td><td></td><td></td><td></td></th<>	/-10) SCP1/EMP-C1K/EMP	203.866	I.442E-09	53/.14/	/.227E-15			
I) SCP1-2EMPRIMIE 0.748 0.202 0.005 0.012 SCP1-2EMPRKEMP 17.347 0.025 0.012 0.003 SCP1-2EMPRKEMP 17.357 1.900-60 0.177 0.003 SCP1-2EMPRKEMP 27.351 1.006-0 1.777 0.003 SCP1-2EMPCREMP 27.351 0.011 0.043 1.3126-0 -1.6551 SCP1-2EMPCREMP 27.351 0.012 0.043 1.3126-0 -1.6551 SCP1-2EMPCREMP 27.351 0.012 0.043 1.3226-0 -1.6666-0 SCP1-2EMPCREMP 27.351 0.012 0.034 5.398-0 -1.6666-0 SCP1-2EMPCREMP 27.352 0.012 0.025 0.012 0.007 SCP1-2EMPCREMP 27.352 0.012 0.025 0.012 0.007 SCP1-2EMPCREMP 27.352 0.012 0.012 0.012 0.012 SCP1-2EMPCREMP 27.352 0.012 0.012 0.012 0.012 SCP1-2EMPCREMP 27.352 0.012 0	7-11) SCP1/EMP-OPR/EMP	180.955	0.001	0.467	0.006			
SCP1-2EMP: PREAM 11774 10007 119200 1499E65 SCP1-2EMP: REAM 235.537 10006 0.567 1490E66 2057 SCP1-2EMP: REAM 275.537 10006 0.567 1490E66 2.0571-10 1.860E45 SCP1-2EMP: REAM 275.531 0.000 0.541 1.312E40 1.312E40 1.312E40 1.312E40 1.312E40 1.3251 0.2051 0.499E-66 2.057E-10 1.860E45 0.000 0.557 1.480E40 2.057E-10 1.860E45 0.000 0.557 1.480E40 1.33271 0.253E-00 1.33271 0.253E-00 1.33271 0.253E-00 1.349E-00 2.057E-00 0.000 0.000 0.001 0.000 0.001 0.000 0.001 <td< td=""><td>8-11) SCP2/EMP-OPR/EMP</td><td>0.748</td><td>0.202</td><td>0.005</td><td>0.012</td><td></td><td></td><td></td></td<>	8-11) SCP2/EMP-OPR/EMP	0.748	0.202	0.005	0.012			
SCF1-2EMPAXEMP 23.164 1.180E-04 17.077 0.049 SCF1-2EMPAXEMP 23.53 1	9-8) SCP1+2/EMP-RPK/EMP	117.734	0.007	119.220	1.459E-05			
SCP1+2PAX-ORE/BAX 275.57 0.006 0.567 1.480E-04 0 SCP1+2EMPCTKEARP 207580 707E-09 553.87 6519E-14 0 SCP1+2EMPCTKEARP 207580 707E-09 553.87 6519E-14 0 SCP1+2EMPCTKEARP 207580 707E-09 553.87 6519E-16 -1.80E-05 0 SCP1+2EMP 146.33 0.001 0.043 1.312E-04 1.3257 2.204E-04 2.007E-06 0 SCP1+2CMP 2617.701.26 1.312E-04 1.3357 2.204E-06 -1.480E-06 2.355E-07 2.007E-06 0 SCP1+2CMP 21.701.20 3.537E-07 1.31582 1.016-05 2.016F-04 2.055E-06 0 SCP1+2CMP 21.7616 1.0486 0.012 0.001 0.001 0.001 0.012 0 SCP1+2CMAC0RPRAX -2.1617 0.134 3.255E-06 -2.165E-06 0.012 0.001 0.001 0.001 0.001 0.001 0.001 0.001 0.001 0.001 0.001 0.001 0.001 0.001 0.001 0.001 <	9-9) SCP1+2/EMP-PAX/EMP	223.164	1.180E-04	117.077	0.049			
0.8CP1+2EMP-CNE 2/7.500 7.07TE-00 533.871 6.519E-14 1.8CP1+2EMP-CNE.RMP 1.65.31 0.001 0.543 1.11E-04 2.007TE-06 1.8CP1+2EMP-CNE.RMP 1.66.531 0.001 0.543 1.312E-04 2.007TE-06 4.8CP1-2EMP 4.16.531 0.001 0.343 1.312E-04 2.007TE-06 5.8CP1-2EMP 4.112461.052 1.312E-04 1.33271 6.538E-06 6.538E-06 5.8CP1-2EMP 4.124461.052 1.012461 1.01445 2.1012-06 1.489E-06 6.538E-06 5.8CP1-SMP 4.124461.052 1.01246 1.0166-05 2.037E-04 2.565E-06 5.8CP1-SMP 4.3256 1.0166-05 1.3128E-04 2.007E-04 2.565E-06 5.8CP1-SMPAX -2.561 0.019 0.0192 1.325E-06 -3.056E-06 -3.056E-06 5.8CP1-SMPAX -2.561 0.0194 0.012 -3.0568 -3.0661 0.012 5.8CP1-SMPAX -2.851 0.017E-04 1.366-05 -3.0568 -3.0668 -3.0663	6-7) SCP1+2/PAX-OPR/PAX	275.537	0.006	0.567	1.480E-04			
05CP1+2EMPCTKEMP 2075 0011 0353 6519E-14 6519E-14 05CP1+2EMPCTKEMP 16551 0001 0024 1312E-04 2587E-06 55SE705 051701.60 1312E-04 1312E-04 2585E-06 -2057E-10 55SE712 021701.60 1312E-04 1325E-07 -2057E-10 1866E-05 55SE712 21312E-04 1335C 1325E-06 -1497E-08 2057E-06 55SE712 2355 1325E-01 2355E-07 -2158E-04 2555E-06 55SE710 24155 0.042 13455 13455 10015 0.001 55SE710 -15152 0.323 1325E-05 -3355E-06 -1477E-08 2055E-06 55SE710 -15158 0.323 132566 13167E-05 2001 0.012 55SE710 -15158 0.323 32556 -1477E-08 0.001 0.001 55SE710 -15158 0.323 135564 -1476E-04 255656 1004 55SE710 -13158	2020°							
() SCP1+2EMPCONCEMP 146.331 0.001 0.343 1312E/41 5) SCP1-2DMP 146.331 0.001 0.343 1312E/41 1312E/41 5) SCP1+2DMP 4,124/40.05 0.014 1312E/41 1205 2007E-06 5) SCP1-2DMP 4,124/40.05 0.014 1312F/41 2007E-06 2007E-06 5) SCP1-2DMP 4,124/40.05 10345 2107E-06 2007E-06 2007E-06 5) SCP1-2DMP 4,124/40.05 1312F/41 1045 2107E-06 2007E-06 5) SCP1-2DM 2,267.503.01 491E-06 1003 2007E-06 2007E-06 5) SCP1-2DM 2,267.504.11 0.012 0.022 3255E-66 1410E-05 6) SCP1-2DV -1537 0.022 938E-66 907E-06 9077E-04 6) SCP1-2DV -1537 0.153 1.571E-06 9071E-04 9061 6) SCP1-2DV -2538E-06 1.416E-06 1.417E-08 1110E-05 9075 6) SCP1-2DV -2538E-06 1.477E-08 1.621E-06 9001 <td>9-10) SCP1+2/EMP-CTK/EMP</td> <td>207 580</td> <td>7 077E-09</td> <td>535 857</td> <td>6 519Е-14</td> <td></td> <td></td> <td></td>	9-10) SCP1+2/EMP-CTK/EMP	207 580	7 077E-09	535 857	6 519Е-14			
Systep Control -16/02.352 0.392 0.014 \$189E.06 -2.057E-10 1.860E.05 9 SCP1-2 END 4/124461.052 1317E-04 133.271 6.2353E-07 2.037E-06 2.037E-06 9 SCP1-2 END 4/124461.052 1317E-04 133.271 6.2353E-07 2.0465-04 2.0465-04 2.0475-06 9 SCP1-2 END 2.617.701.265 0.019 9.052 3.437E-06 1.417E-06 2.0575-01 1.6062.55 9 SCP1-2 END 2.617.701.265 0.019 9.052 3.437E-06 1.417E-06 2.0556-06 2.0566 9 SCP1-2 END -1.13.582 0.039 1.757 1.611E-05 -1.437E-06 1.1016-05 9 SCP1-2 END -1.437E-06 1.477 9.614E-04 2.0075 0.012 9 SCP1-2 END -1.447E-01 0.739 1.757 1.831E-06 -1.477E-01 0.017 9 SCP1-2 END -1.447E-01 0.019 0.011 0.011 0.011 0.012 9 SCP1-2 END -1.447E 0.023 0.154 0.155 3.5357	9-11) SCP1+7/FMP_OPR/FMP	146 531	0.001	0 543	1.312E-04			
4) SCP12-EMP 4,124,461.02 1,312F0 1,323F1 6,233E07 2,204E04 2,007E06 5) SCP1-2.0PR 2,577-1253 0.044 1,045 5,39E-07 2,007E06 2,007E06 5) SCP1-2.0PR 2,575,301 4,915E0 1,489E-08 6,253E-06 2,007E06 6,253E-06 2,007E06 5) SCP1-EMP 2,557,301 4,915E0 0,092 3,455E-06 1,4101E-05 1,101E-05 1,101E-05 1,101E-05 1,101E-05 1,101E-05 1,101E-05 0,001 0,14E-04 0,003 0,003 1,101E-05 0,14E-04 0,003 0,003 0,003 0,001 0,14E-04 0,003 0,003 0,003 0,003 0,003 0,003 0,003 0,001 0,14E-04 0,003 0,003 0,003 0,003 0,003 0,003 0,003 0,003 0,003 0,003 0,003 0,013 0,013 0,014 0,013 0,014 0,013 0,014 0,013 0,014 0,013 0,014 0,013 0,013 0,013 0,013 </td <td>*2-5) SCP2-OPR</td> <td>-16.062 532</td> <td>0.397</td> <td>0.014</td> <td>8 189F-06</td> <td>-2 057E-10</td> <td>1 860F-05</td> <td></td>	*2-5) SCP2-OPR	-16.062 532	0.397	0.014	8 189F-06	-2 057E-10	1 860F-05	
5) SCP112-OPR 2017/01/25 0.044 1.051 2.118E-06 2.255E-06 5) SCP112-OPR 2,617.7012,53 0.019 0.999 3.435E-06 -1.417E-08 1.255E-06 5) SCP112-OPR 2,975.801.10 0.019 0.099 3.435E-06 -1.417E-08 1.255E-06 5) SCP10-PR 2,975.801.10 0.013 1.30.448 6.399FE-07 -2.158E-06 -0.001 5) SCP10-PRX -3.61.3 0.073 1.757 1.621E-05 -0.001 9.614E-04 5) SCP10-PRX -2.81.70 0.073 1.757 1.651E-05 -3.9372 0.003 5) SCP1-PRXX -2.81.70 0.073 1.757 1.651E-05 -3.001 9.614E-04 7) SCP1-PRXX-EMPPXX -2.85.708 0.123 9.5537 9.5566 -0.001 0.012 7) SCP1-PRXX-EMPPXX -2.857.08 0.436 0.466E-06 -7.499 0.012 7) SCP1-PRXX-EMPPXX -3.447 0.004 0.446 0.446 0.003 8.166 7) SCP1-PRXX-EMPPXX -3.447	*3_4) SCD1+7_FMD	4 174 461 052	1 317E-04	133 271	6.253E-07	-2 202F-04	2 007E-06	
SCP1-EMP 4,201,00,00 0,00 0,00 0,00 0,000		7,127,701,052	1.014L-07	1 045	0-7077-0/	-1 180F 08	6 785E 06	
SCP1-DRF 2,927,804,176 7,927,1200 1,9372 0,113,822 0,112 0,1012 0,012 0,0112		2,01/,/01.202	0.044 1 015E 05	120.40	2.101E-00	-1.409E-00	0.202E-00	
SECPTORK 2.99,7304,110 0.072 0.992 3-425-10 1.1112-05 1.112-05 5 SCPTORKEND -36(138 0.739 1.757 1.621E-05 -0.001 9.61E-04 7 SCPTORKEND -35(138 0.739 1.757 1.621E-05 -0.001 9.61E-04 7 SCPTORKEND -2.867 0.172 9.858E-05 -3.3972 0.017E-04 7 SCPTORKENDPXX -2.367 0.175 0.072 9.858E-05 -3.3972 0.017E-04 7 SCPTORMEND -2.387 0.175 0.072 9.856E-05 -0.001 6.146-05 7 SCPTORMEND -3.476 0.430 1.1757 1.621E-05 -0.001 6.206E-04 10 SCPTORMEND -3.4760 0.4146 0.420 1.447 0.001 2.96656 10 SCPTORMEND 0.871 0.801 1.447 0.001 2.9449 1.661 10 SCPTORMEND 0.871 0.801 1.6616-65 -0.001 6.2066-95 1.664 10 SCPTORMEND 0.871 0.873 0.			4.913E-U3	150.448	0.399E-0/	-2.130E-04	2.203E-U0	
NSCPTAX-EMPTAX -11.5.36 0.492 -14.506 -29.91/2 0.000 9.077E-04 0.000 9.077E-04 0.000 9.077E-04 0.000 9.077E-04 0.000 9.077E-04 0.001 0.0112 0.001 9.077E-04 0.001 9.077E-04 0.001 0.0112 0.001 0.0112 0.001 0.0112 0.001 0.0112 0.001 0.0112 0.001 0.0112 0.001 0.0112 0.001 0.0112 0.001 0.0112 0.001 0.0112 <th0.001< th=""> 0.0112 0.001 0.0112 0.001 0.0112 0.001 0.0112 0.001 0.0112 0.001 0.0112 0.001 0.0112 0.001 0.0112 0.001 0.0112 0.001 0.0112 0.001 0.0112 0.001 0.0112 0.001 0.0112 0.001 0.0112 0.001 0.0112 0.001 0.0112 0.001 0.0112 0.001 0.0101 0.0112 0.001 0.0101 0.0112 0.001 0.0101 0.010 0.0101</th0.001<>		2,90/,804.1/0	0.019	766.0	3.423E-U0	-1.41/E-08	0.050	
NSCP1/PAX-OPRCPAX 3613 0.739 1.721 -0.010 9.014E-04 () SCP1/PAX-OPRCPAX 3613 0.739 1.727 0.021E-05 -0.001 9.017E-04 () SCP1+2PAX-OPRCPAX 3613 0.012 9.85537 3.793E-04 -9.018 0.012 () SCP1+2PAX-OPRCPAX 36158 0.017 0.865 0.010 -0.001 6.001 () SCP1+2PAX-OPRCPAR -84.351 0.0402 8.458 0.001 -2.499 0.011 () SCP1-APAX-OPRCPAR -84.351 0.010 -2.499 0.001 6.001 () SCP1-APAX-OPRCPAR -84.351 0.007 8.458 0.001 -2.499 0.001 () SCP1-APAX-OPRCPAR 0.8416 0.6733 1.671 0.007 -2.499 0.003 7.875 () SCP1-APAX-OPRCEMP 0.841 0.873 1.648E-05 -7.681E-04 0.003 S165 () SCP1-APAX-OPRCEMP 2.860-94-978 0.017 2.1333 8.654E-06 -0.001 0.005 1.64 () SCP1-APAX	*4-6) SCP1/PAX-EMP/PAX	-115.382	0.482	402.020	1.480E-03	-39.912	00.0	
) SCP1-ZPAX-OPR/PAX -2.867 0.072 0.022 958E-06 9.077E-04 -0.020 0.012 -2.867 0.012 -2.867 0.012 -2.867 0.012 -2.867 0.012 -0.001 0.064 E.65 -276.753 0.078 193.611 0.001 0.061 0.063 1.154E-04 0.002 0.003 0.078 1.3488 0.010 0.013 0.018 0.013 0.018 0.078 193.611 0.001 0.061 0.061 0.061 0.061 0.001 0.061 0.061 0.001 0.061 0.000 0.001 0.010 0.011 0.061 0.0000 0.000 0.000 0.000 0.000 0.000 0.000 0.0	*4-7) SCP1/PAX-OPR/PAX	-36.138	0.739	1.757	1.621E-05	-0.001	9.614E-04	
6) SCP1+2PAX:EMPPAX -258.708 0.154 595.537 3.793E-04 -56.658 0.001 7) SCP1+2PAX:EMPPAX -34.251 0.480 1.962 1.666-05 -0.001 6.204E-04 7) SCP1+2PAX:EMP 64.446 0.480 1.962 1.962 1.666-05 -0.001 6.061 7) SCP1+2FMX:EMP 7.875 0.090 8.458 0.004 -2.499 0.003 1) SCP1+2FMX:EMP 7.875 0.078 19.61 0.001 0.001 0.001 1) SCP1+2FMX:EMP 7.875 0.090 8.458 0.004 -2.499 0.005 7.875 1) SCP1+2FMPP 13.488 0.801 1.617 1.006E-05 -7.881E-04 0.005 1.694 1) SCP1+2FMP 2.860.994.988 0.010 207.839 1.460E-05 -7.881E-04 0.005 1.694 1) SCP1+2FMP 2.860.994.988 0.017 2.13.933 8.854E-06 -8.145E-04 0.005 1.694 1) SCP1+2FMP 2.7875 0.13 3.86E-04 -7.637E-08 0.015 7.075 1) SCP1+2FMP 2.7876 0.3160 0.3160 0.318E-04 -7.637E-08 0.015 7.075 1) SCP1+2FMP 3.148,844.255 4.386E-04 17.572	*5-7) SCP2/PAX-OPR/PAX	-2.867	0.072	0.022	9.858E-05	-8.368E-06	9.077E-04	
7) SCP1+2PAX.OPR/PAX -84.251 0.480 1.962 1.766E-05 -0.001 6.204E-04 1) SCP1/EMPORKEMP 0.877 0.402 1.447 0.001 -0.001 0.001 10) SCP1/EMPORKEMP 0.877 0.903 8.485 -0.001 0.004 -2.499 0.001 10) SCP1/EMPORKEMP 0.877 0.090 8.481 0.002 0.003 7.875 10) SCP1-EMP-DRKEMP 374.600 1.648E-05 -2.76.753 0.078 193.611 0.001 10) SCP1-EMP -3.94.710 0.880 3.1651-04 -0.002 0.003 1.671 11) SCP1-2EMP -3.94.710 0.880 3.183E-04 -0.002 0.003 1.687 11) SCP1-2EMP -3.94.710 0.850 3.166-04 -7.637E-08 0.005 1.687 15 SCP1-2EMP -3.91.45.887 0.877 2.13.933 8.654E-06 -8.145E-04 0.005 1.687 15 SCP1-2CMP -3.148.844.225 0.873 0.873 2.651 2.651 3.865E-04 -7.6	*6-6) SCP1+2/PAX-EMP/PAX	-258.708	0.154	595.537	3.793E-04	-56.658	0.012	
II) SCPLIEMP-OPREMP 64.446 0.402 1.447 0.010 -0.001 0.061 SCP1-EMP-CTKEMP 0.877 0.090 8.458 0.004 -2499 0.001 SCP1-EMP-CTKEMP 374.600 $1.6816.05$ -276.73 0.0078 193.611 0.001 SCP1-EMP-PAXEMP 374.600 $1.64816.05$ -276.73 0.0072 0.003 7.875 SCP1-EMP $-3.943.710$ 0.801 1.671 $1.0066-04$ -0.002 0.003 8166 SCP1-EMP $-3.943.710$ 0.801 1.671 $1.0066-04$ -0.002 0.005 1.687 SCP1-EMP $-3.943.710$ 0.810 0.017 $2.13.3912.897$ 0.017 $2.13.9366.546.544$ 0.017 $2.13.966.546.546.544$ 0.017 $2.14616-65$ $-1.4456-64$ 0.005 1.667 SCP1-EMP $2.665.803.266$ 0.017 $2.13.856.96$ $-7.637E-08$ 0.015 7.075 SCP1-EVK $8.5561.64$ 0.327 <	*6-7) SCP1+2/PAX-OPR/PAX	-84.251	0.480	1.962	1.766E-05	-0.001	6.204E-04	
10) SCP2EMP-CTKEMP 0.877 0.090 8.458 0.004 -2.499 0.004 0) SCP1+2EMP-DX/EMP 374.600 1.648E-05 -7.56753 0.078 193.611 0.011 0) SCP1+2EMP-DRVEMP 374.600 1.648E-05 -7.56753 0.002 0.003 7.875 1) SCP1+2EMP-DRVEMP 374.600 1.648E-05 -7.56173 1.0078 1.93.611 0.001 1) SCP1+2EMP -3.943.710 0.850 3.160 3.183E-04 -0.002 0.003 7.875 1) SCP1+2EMP -3.943.710 0.850 3.160 3.183E-04 -1.497E-05 0.005 1.664 1) SCP1+2-DMP 2.560.949 0.017 2.13.933 8.654E-06 -8.145E-04 0.003 8.166 1) SCP1+2-DMP -3.148,844.225 4.580E-04 0.025 3.185E-06 -0.165 8.166 -7.637E-08 0.015 7.075 1) SCP1+2-DMP 3.148,844.225 4.580E-04 0.025 3.185E-06 -7.637E-08 0.015 7.075 1) SCP1+2-DMP	*7-11) SCP1/EMP-OPR/EMP	64.446	0.402	1.447	0.010	-0.001	0.061	
SCP1+2FMP-PAX/EMP 374.600 1.648E-05 -276.753 0.078 193.611 0.011 1) SCP1+2FMP-OPR/EMP 3.488 0.801 1.671 1.006E-04 -0.002 0.003 7.875 1) SCP1+2FMP-OPR/EMP 1.3.488 0.801 1.671 1.006E-04 -0.003 7.875 1) SCP1+2FMP -3.943.710 0.870 3.160 3.138E-04 0.005 1.645 5SCP1-EMP -3.943.710 0.870 3.160 3.146E-05 -7.881E-04 0.005 1.645 5SCP1-EMP -3.943.710 0.827 2.051 3.146E-05 -7.637E-08 0.005 1.645 5SCP1-2MP -413.812.897 0.017 2.13.933 8.654E-06 -8.145E-04 0.005 1.645 5SCP1-2MP -413.812.897 0.827 2.051 3.3956E-04 -7.637E-08 0.015 7.075 5SCP1-2MP 3.148.84.225 4.580E-04 175.775 6.318E-09 0.015 7.075 5SCP1-2MP 5.575.631 3.966E-04 175.775	*8-10) SCP2/EMP-CTK/EMP	0.877	0.090	8.458	0.004	-2.499	0.004	
II) SCP1+2/EMP-OPR/EMP 13.488 0.801 1.671 1.006E-04 -0.002 0.003 7.875 SCP1-EMP -3,943.710 0.810 0.110 207.839 1.460E-05 -7.881E-04 0.005 7.875 SCP1-EMP -3,943.710 0.850 3.160 3.1850-04 -7.637E-05 0.005 7.875 SCP1-EMP -3,943.710 0.827 2.13.933 8.64E-06 -8.1457E-04 0.005 1.696 SCP1+2-EMP -1497E_06 0.81457E-05 0.017 2.13.933 8.64E-06 -8.1457E-04 0.005 1.696 SCP1+2-EMP -413,812.897 0.827 2.13.933 8.64E-04 -0.015 7.075 SCP1+2-DR -413,812.897 0.017 2.13,433 8.166 -7.637E-08 0.015 7.075 SCP1+2-DR 3,148,844.225 4.580E-04 175.727 6.314260 -7.637E-08 0.015 7.075 SCP1-CTK 3,148,844.225 4.580E-04 175.727 6.314260 -7.637E-08 0.015 5.075	9-9) SCP1+2/EMP-PAX/EMP	374.600	1.648E-05	-276.753	0.078	193.611	0.011	
SCP1-EMP 2,860,994,988 0.010 207.839 1.460E-05 -7.881E-04 0.005 7.875 SCP1-EMP -3,943,710 0.850 3.160 3.183E-04 -1.497E-05 0.005 7.875 SCP1+2-EMP -5,943,710 0.827 2.051 3.183E-04 -1.497E-05 0.005 7.875 SCP1+2-EMP 2,672,686,544 0.017 2.13,933 8.654E-06 -8.145E-04 0.005 1.694 SCP1+2-DPR -413,812.897 0.827 2.051 3.896E-04 -7.637E-08 0.015 7.075 SCP1-RPK 3,148,844.25 4.580E-04 109.055 4.082E-12 -7.637E-08 0.015 7.075 SCP1-RPK 3,148,844.25 4.586E-04 175.727 6.318E-09 -7.637E-08 0.015 7.075 SCP1-CTK 8,551.120 0.001 0.433 1.571E-02 0.316 -7.637E-04 0.015 7.075 SCP2-AX 2,566,803.260 0.001 0.433 1.571E-02 0.214E-04 0.222E-04 0.167	*9-11) SCP1+2/EMP-OPR/EMP	13.488	0.801	1.671	1.006E-04	-0.002	0.003	
SCP2-EMP -3,943.710 0.850 3.160 3.183E-04 -1.477E-05 0.005 1.694 SCP1+2-EMP 2,672,686,544 0.017 2,13,933 8.644E-06 -8.145E-04 0.003 8.166 SCP1+2-EMP -413,812.897 0.827 2.051 3.896E-04 -7.637E-08 0.015 7.075 SCP1+2-DPR -413,812.897 0.827 2.051 3.896E-04 -7.637E-08 0.015 7.075 SCP1-PAX 4,330,692.884 1.396E-04 109.055 4.082E-12 8.1637E-09 0.015 7.075 SCP1-CTK 3,148,844.225 4.580E-04 175.727 6.318E-09 0.015 7.075 SCP1-CTK 3,30,692.884 1.396E-04 175.727 6.318E-09 0.015 7.075 SCP1-CTK 8.551.120 0.014 175.727 6.318E-09 0.338 1.476E-04 0.015 7.075 SCP1-2-TK 8.521.120 0.146 0.388 1.476-16 1.754E-04 0.354 8.1485E-04 0.015 8.754 <t< td=""><td>1-4) SCP1-EMP</td><td>2,860,994.988</td><td>0.010</td><td>207.839</td><td>1.460E-05</td><td>-7.881E-04</td><td>0.005</td><td>7.875E-10</td></t<>	1-4) SCP1-EMP	2,860,994.988	0.010	207.839	1.460E-05	-7.881E-04	0.005	7.875E-10
SCP1+2-EMP 2,672,686,544 0.017 213.933 8.654E-06 -8.145E-04 0.003 8.166 SCP1+2-DPR -413,812.897 0.827 2.051 3.896E-04 -7.637E-08 0.015 7.075 SCP1-RPK 3,148,844.225 4.580E-04 109.055 4.082E-12 -7.637E-08 0.015 7.075 SCP1-RPK 3,148,844.225 4.580E-04 109.055 4.082E-12 -7.637E-08 0.015 7.075 SCP1-RPK 3,148,844.225 4.580E-04 175.727 6.318E-09 0.015 7.075 SCP1-CTK 6,566,803.260 0.001 643.423 1.571E-02 0.015 7.075 SCP1-CTK 8,551.120 0.540 0.733 1.541E-04 0.015 7.075 SCP2-PAX -31,405.580 0.145 1.028 4.859E-03 0.540 0.733 1.541E-04 0.015 8.166 8.166 8.166 8.166 8.166 8.166 8.166 8.166 8.166 8.166 8.166 8.166 8.166 8.	2-4) SCP2-EMP	-3,943.710	0.850	3.160	3.183E-04	-1.497E-05	0.005	1.694E-11
SCP1+2-OPR -413,812.897 0.827 2.051 3.896E-04 -7.637E-08 0.015 7.075 SCP1-RPK 3,148,844.225 4.580E-04 109.055 4.082E-12 -7.637E-08 0.015 7.075 SCP1-PAX 4,330,692.884 1.396E-04 175.727 6.318E-09 -7.637E 0.015 7.075 SCP1-CTK 6,566,803.260 0.001 643.423 1.571E-02 6.318E-09 -7.637E 0.015 7.075 SCP1-CTK 6,566,803.260 0.001 643.423 1.571E-02 6.318E-09 -7.637E 7.075 SCP1-CTK 8,551.120 0.001 643.423 1.571E-02 4.859E-03 1.571E-02 7.371E-02 7.075 SCP2-PAX 23,471 4.116E-04 102.88 1.476E-04 1.476E-04 9.723E-12 9.723E-12 9.723E-12 9.723E-12 9.723E-12 9.723E-12 9.723E-12 9.723E-12 9.7244 9.74496 1.74496 9.723E-12 9.723E-12 9.7244 9.72496 9.7252E-08 9.7246E-06 9.7249	3-4) SCP1+2-EMP	2,672,686.544	0.017	213.933	8.654E-06	-8.145E-04	0.003	8.166E-10
SCP1-RPK3,148,844.2254.580E-04109.0554.082E-12SCP1-PAX3,148,844.2254.580E-041.75.7276.318E-09SCP1-CTK6,566,803.2600.0016,43.4231.571E-02SCP2-RPK8,551.1200.0016,5400.7331.571E-02SCP2-RPK23,423.8640.01450.7331.541E-04SCP2-CTK-31,405.58022.8100.7331.541E-04SCP1+2-RPK3,295,763.4714.116E-041.0284.859E-03SCP1+2-RPK3,295,763.4714.116E-0410281.476E-04SCP1+2-PAX6,794,360.6560.001641.1210.019SCP1+2-CTK7,891,271.3130.1892.026E-060.023SCP1+2-OPR7,891,271.3130.1892.026E-060.023SCP1+2-OPR7,891,271.3130.467361.8502.282E-14	3-5) SCP1+2-OPR	-413,812.897	0.827	2.051	3.896E-04	-7.637E-08	0.015	7.075E-16
$\begin{array}{cccccccccccccccccccccccccccccccccccc$	2021							
4,330,692.884 $1.396E-04$ $175,727$ $6.318E-09$ $6,566,803.260$ 0.001 $643,423$ $1.571E-02$ $8,551.120$ 0.540 0.733 $1.571E-02$ $8,551.120$ 0.540 0.733 $1.571E-02$ $23,423.864$ 0.145 1.028 $4.859E-03$ $-31,405.580$ 22.810 0.388 $1.476E-04$ $3,295,763.471$ $4.116E-04$ 108.917 $9.723E-12$ $4,504,249.416$ $1.585E-04$ 108.917 $9.723E-12$ $7,891,271.313$ 0.189 $2.026E-06$ 0.023 -85.233 0.467 361.850 $2.282E-14$	1-1) SCP1-RPK	3,148,844.225	4.580E-04	109.055	4.082E-12			
	1-2) SCP1-PAX	4,330,692.884	1.396E-04	175.727	6.318E-09			
$\begin{array}{cccccccccccccccccccccccccccccccccccc$		6,566,803.260	0.001	643.423	1.571E-02			
$\begin{array}{cccccccccccccccccccccccccccccccccccc$	2-1) SCP2-RPK	8,551.120	0.540	0.733	1.541E-04			
$\begin{array}{rrrrr} -31,405.580 & 22.810 & 0.388 & 1.476E-04 \\ 3,295,763.471 & 4.116E-04 & 108.917 & 9.723E-12 \\ 4,504,249.416 & 1.585E-04 & 174.916 & 1.562E-08 \\ 6,794,360.656 & 0.001 & 641.121 & 0.019 \\ 7,891,271.313 & 0.189 & 2.026E-06 & 0.023 \\ -85.233 & 0.467 & 361.850 & 2.282E-14 \end{array}$	2-2) SCP2-PAX	23,423.864	0.145	1.028	4.859E-03			
$\begin{array}{cccccccccccccccccccccccccccccccccccc$		-31,405.580	22.810	0.388	1.476E-04			
4,504,249.416 1.585E-04 174.916 1.562E-08 6,794,360.656 0.001 641.121 0.019 7,891,271.313 0.189 2.026E-06 0.023 -85.233 0.467 361.850 2.282E-14	3-1) SCP1+2-RPK	3,295,763.471	4.116E-04	108.917	9.723E-12			
6,794,360.656 0.001 641.121 0.019 7,891,271.313 0.189 2.026E-06 0.023 -85.233 0.467 361.850 2.282E-14	3-2) SCP1+2-PAX	4.504.249.416	1.585E-04	174.916	1.562E-08			
7,891,271.313 0.189 2.026E-06 0.023 -85.233 0.467 361.850 2.282E-14	3-3) SCP1+2-CTK	6.794.360.656	0.001	641.121	0.019			
-85.233 0.467 361.850 2.282E-14	3-5) SCP1+2-OPR	7,891.271.313	0.189	2.026E-06	0.023			
	4-6) SCP1/PAX-EMP/PAX	-85.233	0.467	361.850	2.282E-14			
		0 0 1 1 1 1 1 1 1 1 1						

	CUIISIAIIU	(1)	v		v	(A)	v
4-7) SCP1/PAX-OPR/PAX 5-6) SCP2/PAX-EMP/PAX	36.090 -1.132	0.733 0.296	1.315 2.088	7.000E-16 2.652E-10			
5-7) SCP2/PAX-OPR/PAX 6-6) scp1+7/pa x_fMp/pa y	-0.678 -73 387	0.319 0.545	0.008 363 468	4.364E-15 7 307E-14			
6-7) SCP1+2/PAX-OPR/PAX	42.979	0.695	1.322	2.007E-15			
7-8) SCP1/EMP-RPK/EMP	185.485	7.414E-06	693.639	6.152E-05			
/-II) SCPI/EMP-OPK/EMP 9-10) SCP1+2/FMP-CTK/FMP	81.381 189 300	0.178 1 378F-05	0.947 689 931	2.490E-04 1 092E-04			
9-11) SCP1+2/EMP-OPR/EMP	89.321	0.151	0.935	3.659E-04			
*1-4) SCP1-EMP	4,968,471.752	0.003	159.608	3.229E-05	-2.666E-04	4.502E-05	
2-3) SCP2-CTK	79,303.393	0.035	-26.363	2.420E-02	0.003	5.356E-05	
*2-4) SCP2-EMP		0.035	4.698	0.716E-07	-7.552E-06	1.959E-06	
*3-4) SCP1+2-EMP 2021	0,210,/43.190	0.003	160.032	3.641E-US	-2.688E-04	4./91E-U0	
421 10) SCD1/FN/D CTV/FN/D	05 160	1000	2 100 007	1 3515 04	-2 036 566	0.004	
*9_10) SCF 1/EMP-CTN/EMP	97 576	0.021	2,190.97	2 074F-04	-3 037 079	0.004	
*3-5) SCP1+2-OPR	1.483.239.751	0.135	1.301	4.772E-12	-1.507E-08	5.381E-11	
1-4) SCP1-EMP	481,865.486	0.755	377.508	6.150E-07	-0.002	3.728E-05	1.960E-09
2-3) SCP2-CTK	-21,371.049	0.518	57.843	3.967E-03	-0.010	0.001	4.338E-07
*2-4) SCP2-EMP	42,288.787	0.130	-1.024	0.291	3.197E-05	2.557E-05	-5.117E-11
3-4) SCP1+2-EMP	818,316.977	0.613	370.372	1.547E-06	-1.718E-03	8.383E-05	1.876E-09
5-6) SCP2/PAX-EMP/PAX	-1.641	0.188	4.168	1.392E-03	-0.615	0.003	0.023
11) SCB1 BBV	7 100 AON 002	0.012	LU3 LU	1 401E 12			
[-1] SCF1-KFN [-2] SCP1-PAX	2,100,400.005 4501279 331	0.003	160.16	1.401E-12 2 963E-08			
	9.584.777.960	2.120E-04	63.454	2.431E-00			
1-5) SCP1-OPR	4,737,645.337	0.002	0.586	3.695E-08			
2-1) SCP2-RPK	22,397.418	0.217	0.355	1.289E-02			
	31580.224	0.106	0.928	9.893E-03			
_	-20,371.782	0.574	24.641	1.487E-04			
	-33,500.263	0.062	2.502	3.883E-11			
3-1) SCP1+2-KPK 3-2) SCD1+2-DAV	2,239,242.992	0.00 0200	202,020 205,656	0./30E-12 7 356E 00			
	9.929.813.171	2.289E-04	63.845	0.026			
	5,172,967.475	0.004	0.578	3.504E-07			
4-6) SCP1/PAX-EMP/PAX	84.323	0.264	284.373	6.307E-07			
4-7) SCP1/PAX-OPR/PAX	37.108 - 0.341	0.467	0.914	1.093E-08			
5-6) SCP2/PAX-EMP/PAX	0.0162	0.714	2.013	4.233E-04			
5-7) SCP2/PAX-OPK/PAX		0.909	0.005	0.015			
022 6-6) SCP1+2/PAX-EMP/PAX	70.355	0.530	311.366	4.444E-07			
6-7) SCP1+2/PAX-OPR/PAX	45.942	0.4022	0.9155	4.373E-08			
9-8) SCP1+2/EMP-RPK/EMP	149.013	0.014	77.424	4.692E-05			
9-10) SCP1+2/EMP-CTK/EMP	236.101	3.555E-04	949.736	0.003			
9-11) SCP1+2/EMP-OPR/EMP	74.238	0.368	0.767	8.601E-04			
*1-4) SCP1-EMP	1,577,392.578	0.462	348.431	3.830E-06	-0.001	2.545E-05	
*3-4) SCP1+2-EMP	1,864,202.134	0.410	345.138 2007.020	8.229E-06	-0.001	5.099E-05	
73.10) SCF1+2/EMP-C1N/EMP	119.94/ 20.016.240	0020	070.1607 0700	000.0	-4515.05/ 	0.045 6 0045 04	U.UJU 5 012E 07
	29,010.249	921.0	0.100	200.0	CIU.U-	0.004E-04	7.0135-07
					- 4 5 00	×	1 44 /

(pa)
ntinu
<u></u>
A
ble A2

	(P)	Standard errors	AdjR ²	Ĩ	(P)	1st turning points	2 nd turning points
2019 1-1) SCP1-RPK 1-2) SCP1-PAX 1-5) SCP1-PAX 1-5) SCP1-PAX 2-3) SCP2-EMP 3-1) SCP1+2-RPF 3-2) SCP1+2-PAX 4-6) SCP1+2-PAX-EMP/PAX 4-7) SCP1+2/PAX-EMP/PAX 6-6) SCP1+2/PAX-OPR/PAX 6-7) SCP1+2/PAX-OPR/PAX 7-8) SCP1+2/PAX-OPR/PAX 7-8) SCP1+2/PAX-OPR/PAX 7-8) SCP1+2/PAX-OPR/PAX 7-9) SCP1+2/PAX-PAX/EMP 8-9) SCP1+2/PAP-OPR/EMP 9-10) SCP1+2/EMP-OPR/EMP 9-10) SCP1+2/EMP-OPR/EMP 9-10) SCP1+2/EMP-OPR/EMP 9-11) SCP1+2/EMP-OPR/EMP 9-10) SCP1+2/EMP-OPR/EMP 9-10) SCP1+2/EMP-OPR/EMP 9-11) SCP1+2/EMP-OPR/EMP 1-5) SCP1-EMP 8-1-5) SCP1-EMP 8-1-5) SCP1-EMP 8-1-5) SCP1-EMP		3,969,949.952 7,796,987.570 8,499,995.387 213,756.354 249,472.470 3,765,889.944 7,411,080.658 8,906.655.370 148.224 117.301 155.946 124.011 155.946 127.408 197.372 10.560 8.974 106.054 208.682 155.896 9,517,925.315 7,558,098.008 5,987,895.040	0.858 0.452 0.345 0.345 0.345 0.323 0.336 0.336 0.553 0.336 0.553 0.553 0.571 0.553 0.716 0.715 0.715 0.716 0.716 0.716 0.716 0.512 0.512 0.512	188.009 26.519 17.844 15.072 4.560 197.987 31.836 14.168 39.561 10.674 4.970 13.457 66.672 4.970 13.451 60.951 58.873 38.795 5.135 5.135 5.135	$\begin{array}{c} 1.860E-14\\ 1.527E-05\\ 1.951E-04\\ 6.350E-04\\ 6.350E-04\\ 0.043\\ 1.140E-13\\ 6.225E-06\\ 7.852E-04\\ 9.059E-04\\ 9.059E-04\\ 9.059E-04\\ 8.423E-06\\ 1.615E-08\\ 0.001\\ 8.831E-08\\ 0.036\\ 1.615E-08\\ 0.036\\ 1.615E-08\\ 0.036\\ 1.615E-08\\ 0.036\\ 1.615E-08\\ 1.948E-06\\ 0.013\\ 2.369E-05\\ 1.821E-08\\ 1.821E-08\\ 0.013\\ 2.369E-05\\ 1.821E-08\\ 0.013\\ 0.001\\ 0.013\\ 0.001\\ 0$	9,796.082 264,538.462 37,194,889.013	
 *2-4) SCP2-EMP *3-4) SCP1+2-EMP *3-5) SCP1+2-OPR *3-5) SCP1+2-OPR *4-6) SCP1+PAX-EMP/PAX *6-6) SCP1+2/PAX-EMP/PAX *8-9) SCP2/EMP-OPR/EMP *9-10) SCP1+2/EMP-CTK/EMP *9-10) SCP1+2/EMP-OPR/EMP *9-10) SCP1+2/EMP-CTK/EMP *9-10) SCP1+2/EMP-CTK/EMP *9-10) SCP1+2/EMP-CTK/EMP *9-10) SCP1+2/EMP-CTK/EMP *9-10) SCP1+2/EMP-RPK/EMP *9-8) SCP1-DPR *9-8) SCP1+2/EMP-RPK/EMP *9-8) SCP1+2/EMP-RPK/EMP *9-10) SCP1+2/EMP-RPK/EMP *9-10) SCP1+2/EMP-RPK/EMP *9-10) SCP1+2/EMP-RPK/EMP *9-10) SCP1+2/EMP-RPK/EMP *9-10) SCP1-20PR *9-10) SCP1-	6.679E-04 2.823E-04 0.003 0.002 0.001 8.233E-05 0.002 0.034	218,268.732 7,860,575.539 6,348,038.429 135.628 141.106 105.790 8.723 6.333 147.349 140.041 6.333 147.349 140.041 6.333 5.52.801 147.349 140.041 6.333,552.801 182,872.366 6,451,399.270 5,147,352.394 6.011 86.873 135.185 135.185 2,177,897.429 3,125,287.967 4,808,438.977 62,167.371 74,950.661	0.327 0.512 0.656 0.444 0.424 0.673 0.679 0.678 0.677 0.677 0.677 0.671 0.774 0.671 0.774 0.7724 0.774 0.7724 0.774 0.7724 0.774 0.7727 0.7724 0.7727 0.7720 0.7724 0.7727 0.7720 0.7724 0.7720 0.7724 0.7720 0.7724 0.7720 0.7720 0.7720 0.7720 0.7720 0.7720 0.7720 0.7720 0.7720 0.7720 0.7720 0.7720 0.7720 0.7720 0.77200 0.7720 0.77200 0.77200 0.77200 0.77200 0.77200 0.77200 0.77200 0.77200 0.77200 0.77200 0.77200 0.77200 0.77200 0.77200 0.77200 0.77200 0.7720000000000	7.308 14.646 27.656 11.390 9.454 9.265 26.096 71.109 21.096 21.357 20.683 10.671 18.705 34.542 21.080 34.542 58.033 58.033 58.033 59.945 10.025 59.945 10.025 59.945 10.025 56.64	0.003 6.960E-05 3.653E-07 3.353E-07 3.355E-04 0.001 2.645E-07 0.001 1.213E-07 3.459E-07 1.617E-10 1.617E-10 8.1734E-09 2.495E-06 7.754E-09 2.452E-00 1.367E-04 2.285E-06 4.196E-08 2.452E-00 2.452E-10 1.226EE-08 3.454E-03 5.781E-05 1.545E-02	$\begin{array}{c} 312,551.294\\ 264,355.739\\ 264,355.739\\ 37,081,630.852\\ 1.655\\ 1.610\\ 8.620\\ 1.673\\ 351.429\\ 2.420\\ 1.187.877\\ 1.87.877\\ 1.87.877\\ 1.87.877\\ 1.87.877\\ 1.87.877\\ 1.87.877\\ 1.994,501.954\\ 24,350.984\\ 109,434.577\\ -2,826,298.262\\ 0.707\\ 1.462\\ 0.317\end{array}$	587,383.627 38,558,293.391 396,173.959 591,712.094 38,734,883.843 3.263 9.035 2.733

(Contd...)

		Stalluar u criturs	w-fny	-	(1)	T curuing points	2 turning points
3-1) SCP1+2-RPK		2,280,042.835	0.823	140.764	1.194E-12		·
3-2) SCF1+2-FAA 3-3) SCP1+7-CTK		2/02020,572,6 4 961 465 179	0.050 0 199	8 454	1.350E-07 0.007		
4-6) SCP1/PAX-EMP/PAX		317.998	0.446	24.369	3.299E-05		
4-7) SCP1/PAX-OPR/PAX		322.361	0.419	22.600	5.025E-05		
5-6) SCP2/PAX-EMP/PAX		4.326	0.258	10.036	0.004		
5-7) SCP2/PAX-OPR/PAX		4.376	0.224	8.810	0.006		
6-6) SCP1+2/PAX-EMP/PAX		329.278	0.466	23.702	5.239E-05		
7 0) SCP1/FMP DAV/FMP		94.140 100 483	0.049	24.042 20.826	4./49E-08 0 138F 05		
7-10) SCF I/EINE -FAA/EINE 7-10) SCP1/FMP_CTK/FMP		116315	0.400	20	7 227E-15		
7-10) SCI 1/EMP-OPR/FMP		155 453	0.198	8 650	0.006		
8-11) SCI 1/EMP-OPR/EMP		1 741	0.120	0.020	0.012		
9-8) SCP1+2/EMP-RPK/EMP		92.727	0.516	28.768	1.459E-05		
9-9) SCP1+2/EMP-PAX/EMP		125.626	0.112	4.294	0.049		
6-7) SCP1+2/PAX-OPR/PAX		342.110	0.409	19.699	1.480E-04		
9-10) SCP1+2/EMP-C1K/EMP		C88.611	C88.0	8/1.107	6.519E-14		
9-11)		11/./94 57 800 045	0.402	100.61	1.512E-04 4 000E-05	34 613 119 040	
2-2) 3CI 2-01 N *3.4) SCP1+2.FMP		3 404 359 389	0.588	21 729	7 379F-06	307 288 528	
*3-5) SCP1+2-LIVE		3,896,869,725	0.502	17.153	1.079E-05	35,074,774,873	
*1-4) SCP1-EMP		3,472,466.962	0.550	20.591	2.351E-06	302,259.841	
*1-5) SCP1-OPR		3,987,402.757	0.454	15.544	1.753E-05	35,002,251.338	
*4-6) SCP1/PAX-EMP/PAX		301.140	0.503	15.698	3.001E-05	5.787	
*4-7) SCP1/PAX-OPR/PAX		269.126	0.595	23.016	1.226E-06	1,510.053	
*5-7) SCP2/PAX-UPK/PAX *6_6) 6CD1+7/DA V EMDDA V		3.565	0.485	13./16	9.536E-05	1,329.697	
*6_7) SCP1+2/FAA-EINIF/FAA *6_7) SCP1+7/PA Y_OPR/PA Y		422.222 274 769	0.2.0 0.610	700 CC	1.344E-U3 2.215E-D6	007.0 1 467 864	
*7-11) SCP1/EMP-OPR/EMP		148.673	0.266	6.628	4.260E-03	516.029	
*8-10) SCP2/EMP-CTK/EMP		1.723	0.236	5.159	1.331E-02	1.692	
9-9) SCP1+2/EMP-PAX/EMP		111.568	0.300	6.570	5.301E-03	0.715	
*9-11) SCP1+2/EMP-OPR/EMP		101.396	0.557	18.619	9.591E-06	519.310	
1-4) SCP1-EMP	0.034	5,265,226.299 817 777 13	0.602	1/.103 7 464	1.338E-06 0 202E 04	151,800.579	00/,149.000 520 061 027
2-4) 301 2-EMD 3-4) SCD1+2-FMD	0.075	3 142 070 127	0.649	18 904	2.202E-04	131 375 463	664 974 430
3-5) SCP1+2-OPR	0.046	3,696,245.277	0.552	14.159	7.240E-06	13,426,667.166	001-12/100
021 1_1) SCP1_RDK		3 201 940 094	0 786	118 460	4 082E-12		
		4 010 282 560	0.646	67 746	6 318E-00		
1-2) SCP1-CTK		6.652.410.024	0.152	6.558	0.218E-02 1.571E-02		
2-1) SCP2-RPK		55 404 520	0.364	18,729	1.541E-04		
2-2) SCP2-PAX		62.367.805	0.231	9.414	4.859E-03		
2-3) SCP2-CTK		136,717.247	0.376	19.048	1.476E-04		
3-1) SCP1+2-RPK		3,334,991.880	0.785	114.013	9.723E-12		
3-2) SCP1+2-PAX		4,100,720.009	0.689	63.016	1.562E-08		
3-3) SCP1+2-CTK		6,760,476.517	0.147	6.154	1.916E-02		
3-5) SCP1+2-OPR		6 687 707 381	0 100		00 <u>a</u> LLC C		

Table A2: (<i>Continued</i>)							
	(P)	Standard errors	AdjR ²	H	(P)	1 st turning points	2 nd turning points
 4-6) SCP1/PAX-EMP/PAX 4-6) SCP1/PAX-EMP/PAX 5-6) SCP2/PAX-EMP/PAX 5-7) SCP2/PAX-EMP/PAX 5-6) SCP2/PAX-EMP/PAX 6-6) SCP1+2/FAX-EMP/PAX 6-6) SCP1+2/FAX-OPR/PAX 6-7) SCP1+2/FAX-OPR/PAX 6-7) SCP1+2/FAMP-OPR/FAMP 7-11) SCP1+2/FAMP-OPR/FAMP 9-10) SCP1+2/FAMP-OPR/FAMP 9-11) SCP1+2/FAMP-OPR/FAMP 9-10) SCP1+2/FAMP-OPR/FAMP 2-3) SCP2-CTK 2-3) SCP2-EMP 2-3) SCP2-EMP 2-3) SCP1-EMP 2-3) SCP1-EMP 2-4) SCP1+2/FAMP-CTK/FAMP 3-5) SCP1+2-EMP 3-5) SCP1+2-EMP 3-4) SCP1+2-EMP 3-4) SCP1+2-EMP 3-5) SCP1-PAX 1-1) SCP1+PAX 1-2) SCP1-PAX 1-3) SCP1-2-PAX 2-3) SCP2-FAMP 3-4) SCP1+2-EMP 3-5) SCP1-PAX 1-10 SCP1+2-FAMP 3-5) SCP1-PAX 1-10 SCP1+2-EMP 3-4) SCP1+2-EMP 3-5) SCP1-2-PAX 3-6) SCP1+2-EMP 3-7) SCP1+2-EMP 3-7) SCP1+2-EMP 3-7) SCP1+2-EMP 3-8) SCP1+2-EMP 3-9) SCP1+2-EMP 3-10 SCP1+2-EMP 3-10 SCP1+2-EMP 3-5) SCP1+2-PAX 3-6) SCP1+2-FMP 3-7) SCP1+2-FMP 3-7) SCP1+2-PAX 3-8) SCP1+2-FMP 3-7) SCP1+2-FMP 3-7) SCP1+2-FMP 3-7) SCP1+2-FMP 3-8) SCP1+2/PAX-OPR/PAX 3-9) SCP1+2/PAX-OPR/PAX 3-9) SCP1+2/PAX-EMP/PAX 3-9) SCP1+2/PAX-EMP/PAX 3-9) SCP1+2/PAX-OPR/PAX 3-9) SCP1+2/PAX-EMP/PAX 3-9) SCP1+2/PAX-FMP/PAX 3-9) SCP1+2/PAX-FMP/PAX 3-9) SCP1+2/PAX-FMP/PAX 3-9) SCP1+2/PAX-FMP/PAX 3-9) SCP1+2/PAX-OPR/PAX 3-9) SCP1+2/PAX-FMP/PAX 3-9)	2.265E-04 2.327E-05 1.321E-06 4.817E-04 0.001	477.215 493.790 4.292 3.096 4.292 3.096 4.292 5.01.415 107.381 117.086 109.846 109.846 109.846 103.450.110 111.8612 5.067,589.818 103.450.110 111.849.085 5.051,925.291 89.319 91.534 3,434,312.587 3,778,539.059 75,183.486 64,801.908 3,434,312.587 3,434,312.587 3,434,312.587 3,434,312.587 3,434,312.587 3,434,312.587 3,434,312.587 3,434,312.587 3,434,312.587 3,434,312.587 3,434,312.587 3,434,312.587 3,434,312.587 3,434,312.587 3,434,312.587 3,434,312.587 3,551,353,355 60,044.580 60801.4122 128,257.004 64,270.670 3,651,385.956 8,4471009.623 8,44570 6,0014.580 6,0014.	$\begin{array}{c} 0.929\\ 0.910\\ 0.912\\ 0.912\\ 0.912\\ 0.912\\ 0.912\\ 0.912\\ 0.912\\ 0.935\\ 0.935\\ 0.797\\ 0.773\\ 0.$	304.171 285.408 125.010 296.550 296.550 296.550 296.550 27.960 17.413 13.283 13.283 13.283 13.283 27.960 23.314 17.413 13.283 27.960 23.314 13.283 27.960 23.314 13.283 27.960 23.314 13.283 27.960 23.314 21.513 280.385 5.849 57.177 880.385 5.849 20.236 151.151 188.802 5.849 5.748 80.385 5.849 64.383 64.383 64.383 59.021 187.613 19.594 82.029 19.594 19	2.282E-14 7.000E-16 7.302E-14 7.302E-14 7.302E-14 2.652E-10 4.364E-15 6.152E-05 6.152E-05 6.152E-05 6.152E-05 7.302E-04 1.617E-04 1.617E-04 1.617E-04 1.617E-04 1.617E-04 1.617E-04 1.617E-04 1.572E-06 1.572E-06 1.572E-06 1.572E-06 1.572E-06 1.572E-06 1.572E-06 1.572E-06 1.572E-06 1.572E-06 1.572E-06 1.572E-06 1.572E-07 0.015 4.444E-07 6.375E-12 7.356E-08 1.444E-07 6.375E-02 3.504E-07 6.375E-02 3.504E-07 6.375E-02 3.504E-07 6.375E-02 3.504E-07 6.375E-02 3.504E-07 6.375E-02 3.504E-07 6.375E-02 3.504E-07 6.375E-02 3.504E-07 6.375E-02 3.504E-07 6.375E-02 3.504E-07 6.375E-02 3.504E-07 6.375E-02 3.504E-07 6.375E-02 3.505E-08 4.444E-07 4.444E-07 6.375E-08 4.692E-05 6.0015	299,314.722 4,593.363 311,034.727 298,786.128 0.361 0.36200000000000000000000000000000000000	points 605,062.721 14,738.148 416,564.472 610,495.909 17.733
9-10) SCF172/EMP-CPR/EMP 9-11) SCP1+2/EMP-OPR/EMP *1 4) SCP1 EAD		117.987 117.981 777 777	0.503	17.199	8.601E-04	070 001 001	
*1-4) SCP1-EMP *3-4) SCP1+7-FMP		5,701,592,861	0.648 0.641	21.244 19.711	1.128E-05 2.321E-05	192,108.069	
		1001000000		1	1 1 1		ţ

(Contd...)

ea
-
~
-
-
~
· •
C)
C)
5
C
C
<u> </u>
:
<u>د</u>
2
5:5
5:2
2
2
2
2
A2
2
e A2
A2
le A2
le A2
e A2
ble A2
ble A2
le A2
ble A2

Table A2: (Continued)							
	(P)	Standard errors	AdjR ²	Ĩ.	(P)	1 st turning points	2 nd turning points
*9-10) SCP1+2/EMP-CTK/EMP		147.065	0.482	9.830	1.456E-03	0.336	
2-3) SCP2-CTK	8.458E-05	78,834.512	0.786	31.696	3.627E-08	2,974.963	15,084.891
5-6) SCP2/PAX-EMP/PAX	0.030	2.2824	0.6320	10.7301	6.328E-04	1.250	5.484

Sources: author's calculation based on the environmental reports/ESG data of each company. The data is presented to three digits after the decimal point to ensure rigor. If zero continues after the third digit (e.g., 0.0000152678), it is not presented as 0.000, but as an exponent, 1.527E-05. The amount exceeding one million yen, i.e., seven digits, is also indicated as an exponent